

Disclaimer

The information contained in this presentation, including all forwardlooking information, is subject to change without notice, whether as a result of new information, future events or otherwise, and Systex Corporation (the "Company") undertakes no obligation to update or revise the information contained in this presentation. No representation or warranty, either expressed or implied, is provided in relation to the accuracy, completeness or reliability of the information contained herein, nor is the information intended to be a complete statement of the Company, markets or developments referred to in this presentation.



A leading Taiwan-based IT Services Provider

- Employees: 4,500
- Top 100 Service Industry in Taiwan
- More than 50 office locations in Taiwan, China, Hong Kong, Japan, Vietnam and Singapore
- Over 40,000 Enterprise and Public Sector Clients
- Business Focus

Smart Green Tech, Smart Security, Smart E-commerce, Maintenance, Smart Manufacturing, Smart Finance, Smart City, Smart Healthcare

• 2023 Revenue: USD \$1.12 Billion

Evolving in Growth Trajectory







2011-2020

2021-2030

SYSWARE founded in 1997

2000 Kimo.com spun off from SYSWARE, and later acquired by Yahoo!

2003 SYSTEX IPO

2005 Merged UCOM, largest IT training center in Taiwan

2005 Merged ULSTEK Co., the leading securities and bonds company

2007 Taiwan's two leading IT Services Corporations "SYSWARE" and "SYSTEX" was consolidated

2010

Invested in FORMS SYNTRON for Banking business in China

2016

Invested in Gemini Data with the founder of Splunk for US and global business expansion 2020

Invested in Baoruh to enter the internet of vehicles based on 5G communications market

Invested in E-Service Information Co. to develop data driven applications

Invested in TIST Co., adding value to social welfare system

2022

Invested in Docutek Solutions, Inc. to expand the cybersecurity ecosystem

2023

SYSTEX Fintech established to expand the financial services landscape

Software unleashes the power of data, refines the performance of algorithm.

Positioning as a Data Software Company.

Future Focuses

- AIGC & ESG Solutions
- Hybrid Multi-Cloud Solutions
- Cyber Security

- MarTech/FinTech Services
- expand overseas partners

Professional Service Provider

Consumer
Business
Technical Talents Ratio
80%

Financial
Business
Technical Talents Ratio
85%

Digi-Ecosystem
Integration
Technical Talents Ratio
80%

Biz Software
Service
Technical Talents Ratio
70%

China

Technical Talents Ratio 60%

- Secured the No.1 spot in Taiwan's software industry for over 10 consecutive years by Common Wealth Magazine
- Crowned with 4th Taiwan Mittelstand Award by Industrial Development Bureau, Ministry of Economic Affairs, Taiwan
- Obtained the "Certificate of Talent Quality-management System, TTQS, Enterprise Version, Bronze" by Ministry of Labor.
- Rewarded the "9th Corporate Governance Evaluations 6%~20% of listed companies" by Taiwan Stock Exchange.
- Certification
 - ✓ ISO 9001 Quality Management
 - ✓ BS 10012 Personal Information Management
 - ✓ CNS/ISO 27001 Information Security Management

✓ ISO 20000-1 IT Service Management

✓ ISO 22301 Business Continuity Management

✓ ESG Sustainability Manager





企業

特試資訊 股份資限公司

Cross Border / Industry Operating Organizations

Consumer Business

Digital Innovation Application

Distribution and Mobility
Services

Omni-channel & Digital Business Applications

Data Management Integration Service

SYSTEX Fintech

SYSTEX Solutions

E-Service Information

Financial Business

Enterprise Business

Technology & Innovation Service

MISYS

SYSPOWER

Softmobile

Concord

Naturint

Top Information

Digi-Ecosystem Integration

International Software

Knowledge Product

Distribution Center

Digital Software Integration

Intelligent Integration

Digital Sustainable Business Unit

TIST

uniXecure

Docutek Solutions

Taifon Computer

Dawning Tech

Enterprise

Branch

Biz Software Service

Commercial Software Service (SYSTEX Software)

Software Integration & Service (SYSTEX Software)

China

SYSTEX China

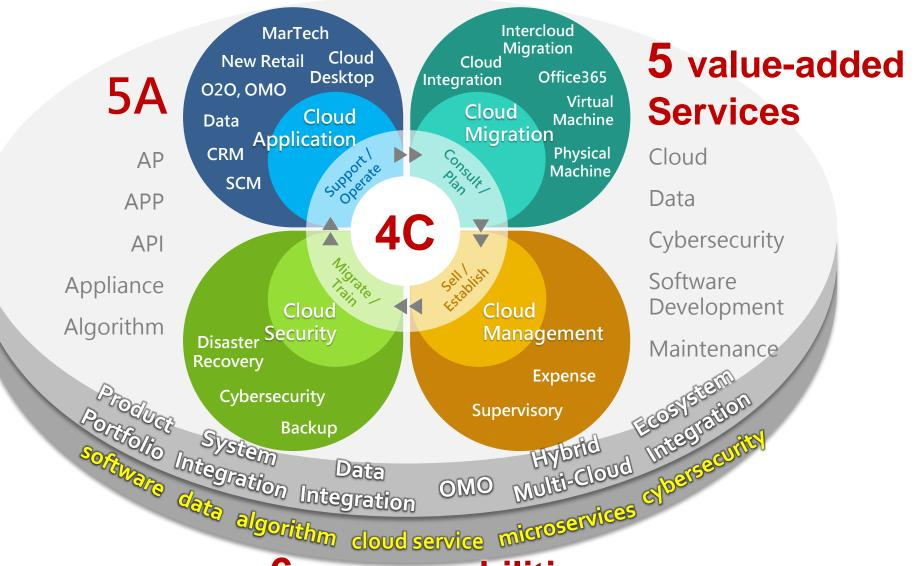
SYSTEX Information(SH)

Rainbow Tech

Sysware Shenlong Info

SYSTEX Information(HK)

Core Competence



6 core capabilities

Cross-Border Innovations



Smart Green Tech

Co-creating a sustainable environment



Smart Manufacturing

Key processing/ heterogeneous data Integration



Smart Security

Cybersecurity Eco system Integration and Unified Defense



Smart Finance

Integration of Fintech Innovation



Smart E-commerce

Post-pandemic era: Importance of a Zero Touch Economy



Smart City

Smart Service, Better Life



Maintenance

Ensure stable operation of the IT environment



Smart Healthcare

Comprehensive Medical Care Solutions

Global Ecosystem Partners



Industry Clients

Financial

































Manufacturing







































Service











































Government







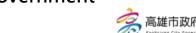


























Medical

















Education















Utilities







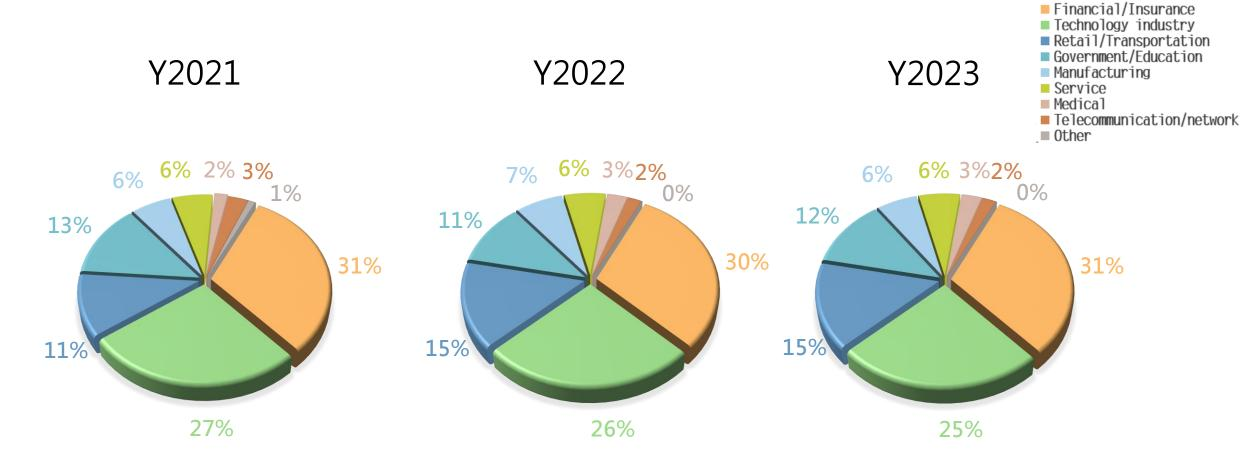




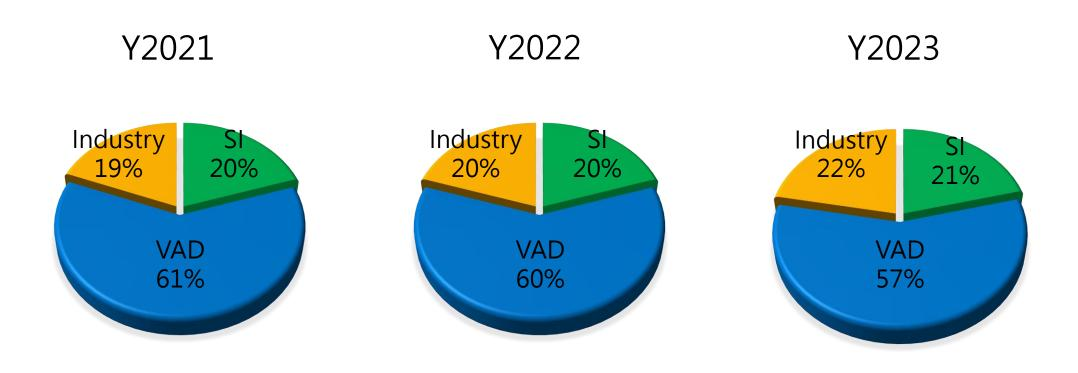




Revenue breakdown by industrial classification



Revenue breakdown by business type



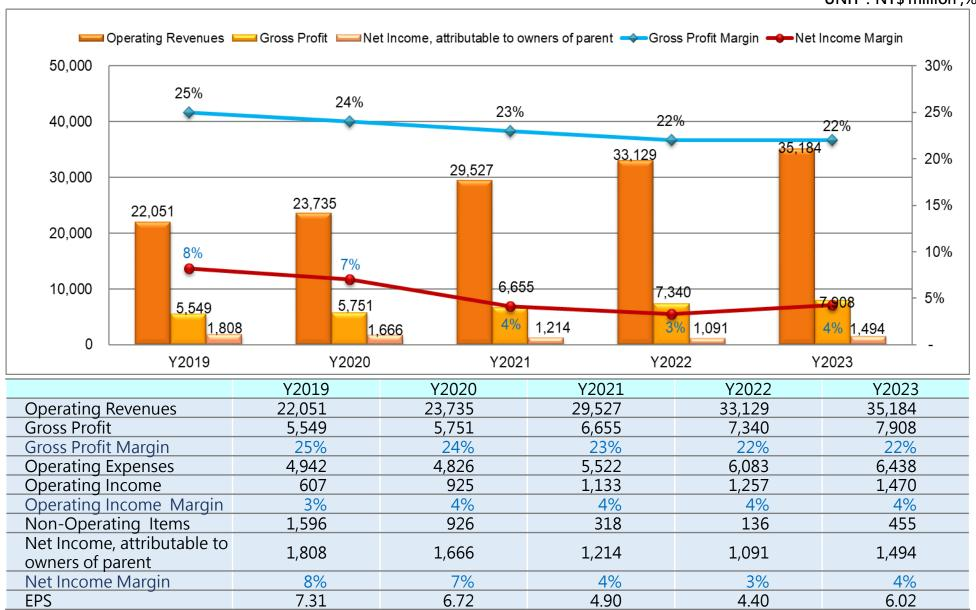
BALANCE SHEETS

UNIT: NT\$ million,%

ITEM	4Q23	3Q23	DIFF	4Q22	DIFF	Y2023	Y2022	DIFF
Operating Revenues	10,325	8,299	2,026	9,171	1,154	35,184	33,129	2,055
Operating Costs	8,145	6,414	1,731	7,124	1,021	27,276	25,789	1,487
Gross Profit	2,180	1,885	295	2,047	132	7,908	7,340	568
Gross Profit Margin	21%	23%	-2%	22%	-1%	22%	22%	-
Operating Expenses	1,847	1,583	264	1,811	37	6,438	6,083	355
Operating Income	333	302	31	236	96	1,470	1,257	213
Operating Income Margin	3%	4%	-1%	3%	-	4%	4%	-
Non-Operating Items (Notes 1)	6	140	(134)	135	(128)	455	136	319
Income Before Income Tax	339	442	(103)	371	(32)	1,925	1,393	532
Income Tax Expense	44	88	(44)	52	(8)	346	265	81
Net Income	295	354	(59)	319	(24)	1,579	1,128	451
Net Income, attributable to non-controlling interests	20	17	3	12	8	85	37	48
Net Income, attributable to owners of parent	275	337	(62)	307	(31)	1,494	1,091	403
EPS	1.11	1.36	(0.25)	1.24	(0.13)	6.02	4.40	1.62
Notacd - Non-Operating Items								
Notes1 : Non-Operating Items	4Q23	3Q23	DIFF	4Q22	DIFF	Y2023	Y2022	DIFF
Interest income and evapores	14	3	11		17	20		61
Interest income and expense				(3)			(41)	
Share of profit of associates	(43)	28 7	(71)	3 0	(46)	22 16	23	<mark>(1)</mark> 16
Gains on disposals of investments	0	-	(7)		(404)		0	
Gains on financial assets at fair value through profit or loss	46	100	(54)	150	(104)	346	41	305
Dividend income	(0)	2	(1)	1	(0)	63	68	(5)
Foreign exchange gain(loss) , net Gain (1055) บท นารุบบรลเ บท บทบุษการุ, บาลกา สาเน ษานาบาทษาก,	(2)	(0)	(2)	11	(13)	(5)	32	(37)
not	(0.4)	(1)	(0.4)	(0)	0	(4)	3	(7)
Impairment loss on I assets	(34)	0	(34)	(26)	(8)	(34)	(26)	(8)
Other non-operating income and expenses	24	1 1 1 1 1 1 1 1 1 1 1 1 1 1 1 1 1 1 1 1	23	(1)	25	31	36	(5)
Total non-operating income and expenses	6	140	(134)	135	(129)	455	136	319

Historical INCOME STATEMENT

UNIT: NT\$ million,%

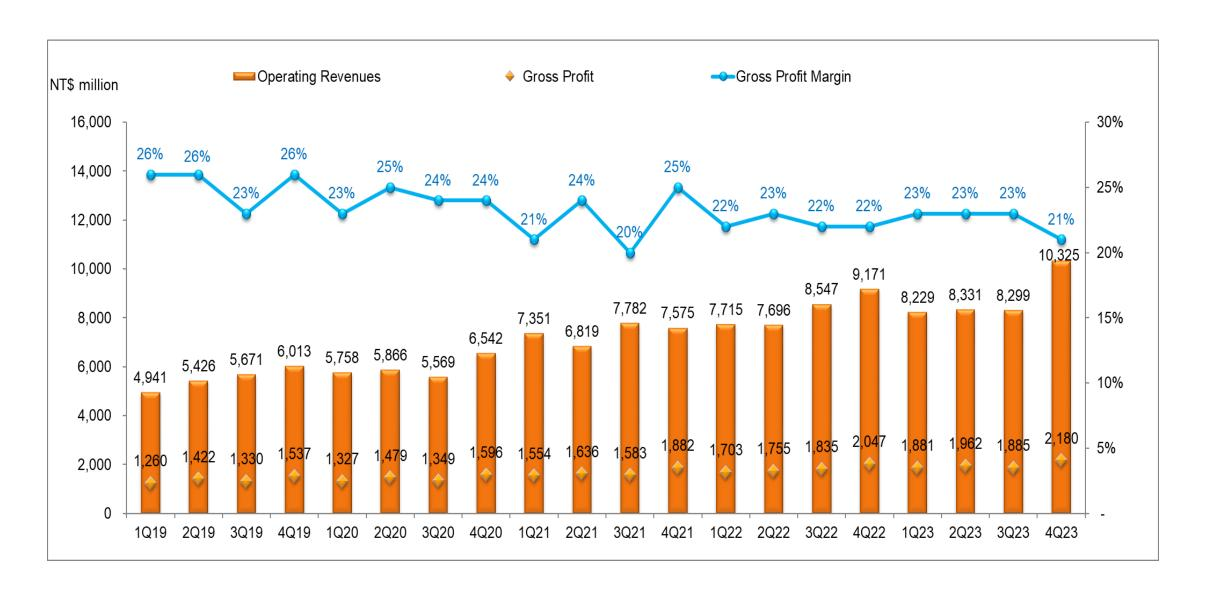


INCOME STATEMENT

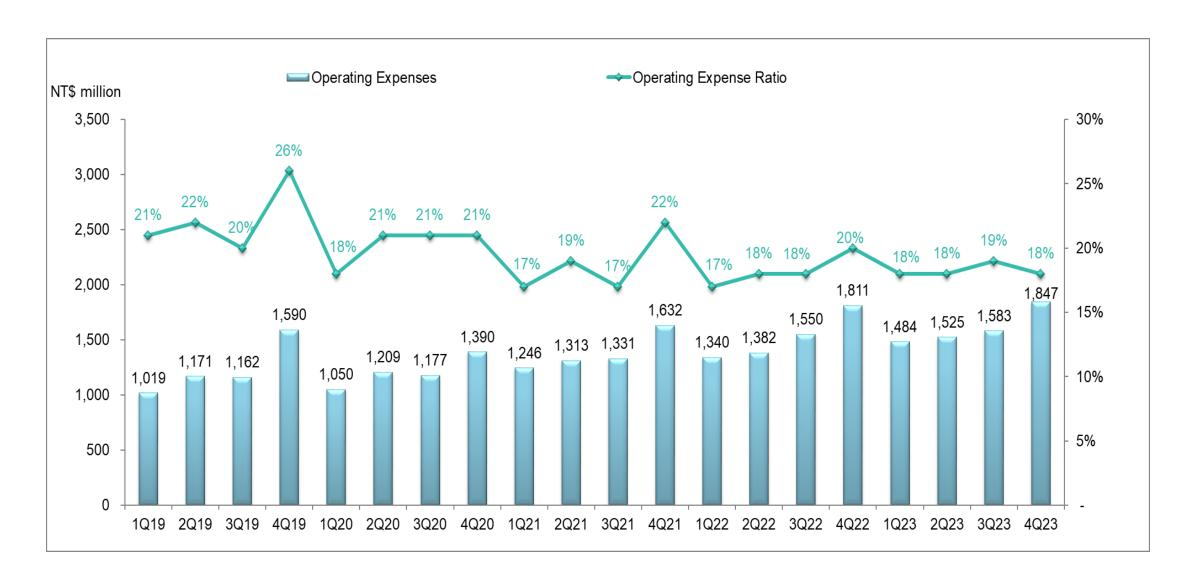
UNIT: NT\$ million,%

ITEM	4Q23	3Q23	DIFF	4Q22	DIFF	Y2023	Y2022	DIFF
Operating Revenues	10,325	8,299	2,026	9,171	1,154	35,184	33,129	2,055
Operating Costs	8,145	6,414	1,731	7,124	1,021	27,276	25,789	1,487
Gross Profit	2,180	1,885	295	2,047	132	7,908	7,340	568
Gross Profit Margin	21%	23%	-2%	22%	-1%	22%	22%	-
Operating Expenses	1,847	1,583	264	1,811	37	6,438	6,083	355
Operating Income	333	302	31	236	96	1,470	1,257	213
Operating Income Margin	3%	4%	-1%	3%	_	4%	4%	-
Non-Operating Items (Notes 1)	6	140	(134)	135	(128)	455	136	319
Income Before Income Tax	339	442	(103)	371	(32)	1,925	1,393	532
Income Tax Expense	44	88	(44)	52	(8)	346	265	81
Net Income	295	354	(59)	319	(24)	1,579	1,128	451
Net Income, attributable to non-controlling interests	20	17	3	12	8	85	37	48
Net Income, attributable to owners of parent	275	337	(62)	307	(31)	1,494	1,091	403
EPS	1.11	1.36	(0.25)	1.24	(0.13)	6.02	4.40	1.62
Notes1 : Non-Operating Items								
Notes 1. Non-Operating Items	4Q23	3Q23	DIFF	4Q22	DIFF	Y2023	Y2022	DIFF
Interest income and expense	14	3	11	(3)	17	20	(41)	61
Share of profit of associates	(43)	28	(71)	(3) 52	(95)	22	(4 1) 72	(50)
Gains on disposals of investments	(4 3)	7		0	(93)	16	0	16
·	46	100	(7)	150	(104)	346	41	305
Gains on financial assets at fair value through profit or loss Dividend income	40	2	(54)	150	` '	63	68	
	(2)		(1)	1	(0)			(5)
Foreign exchange gain(loss) , net Gain (loss) on disposal or property, piant and equipment,	(2)	(0)	(2)	11	(13)	(5)	32	(37)
not	(24)	(1)	(24)	(0)	0	(4)	(75)	(7)
Impairment loss on I assets	(34)	0	(34)	(75)	41	(34)	(75)	41
Other non-operating income and expenses	24	1 1 1 1 1 1 1 1 1 1 1 1 1 1 1 1 1 1 1 1	23	(1)	25	31	36	(5)
Total non-operating income and expenses	6	140	(134)	135	(129)	455	136	319

Consolidated Operating Revenues & Gross Profit Margin



Operating Expenses By Quarter



Corporate Sustainability

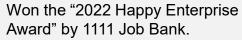




- ✓ ISO 14001 Environmental Management Systems
- ✓ ISO 14064-1 Greenhouse Gases Part 1: Specification with Guidance
- ✓ ISO 50001 Energy Management Systems
- √ ISO 45001 Occupational Health and Safety Management Systems



Won the "Intimate Boss Award – No. 1" at the 2023 Labor Safety Award by the Taipei City Government.







Rewarded the "2022 Work-Life Balance Award – Friendly Family Award" by Ministry of Labor.





Rewarded the "2023 Taiwan Corporate Sustainability Awards, TCSA: Corporate Responsibility Report – Platinum Awards, Taiwan Top 100 Sustainable Exemplary Enterprises Award" by the Taiwan Institute of Sustainable Energy.





Al+ Generator Program is listed as an International Startup Incubator by Small and Medium Enterprise Administration, MOEA

Al for Social Good Award awarded the Tech for Social Good Prize in the 5th PwC CSR Impact Award in 2021



Young Turing Program:

Rewarded the "Asia Responsible Enterprise Awards – Investment in People" by the Enterprise Asia in 2022.





Tech For Good: Making Good Changes for Our World

2014

Started SYSTEX Elite Internship which aims to nurture university/graduate students by offering summer internships program

2015

Kicked off "Data for Social Good" project, using data to solve social issues

2017

Al+ Generator Program, supporting startups to speed up market fit and go global



2019

Action Intelligence for Social Goods Award, encouraging organizations to utilize technology to create impact



2021

2022

Respond to PaGamO program and adopt two remote schools in Xinwu Township, Taoyuan County



2023

Collaborating with the Feng Chia University, and aim to facilitate advantageous student internships and employment placements.



Supporting the "AAMA AloT Project," to find new startup teams

2014-2016

2016

Founded Young Turing Program to encourage high school students to devote themselves to programming and try to fix social problems



2017-2020

2020

Donated NTD 3 million to help NTNU / national athletes enhance their performance to the next level through AI and data analysis





Collaborating with NTUST to establish the "SYSTEX Cloud Academy," cultivating global cloud talent

2021-2023

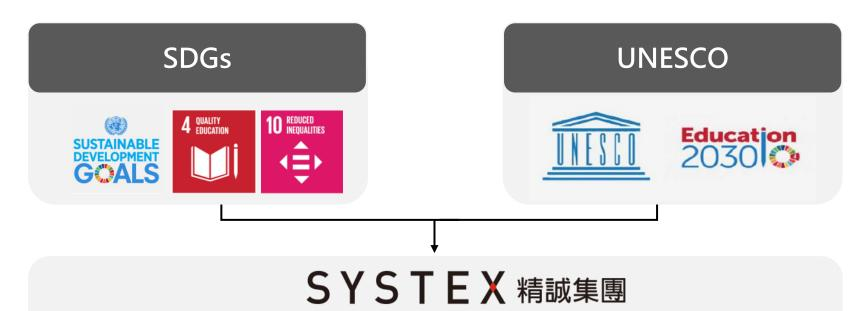
Joining the "ESG Technology Innovation Promotion Alliance" to expand sustainable impact.

Combining the staff movement and tree planting activities, SYSTEX promised to plant a tree while each employee fun 5 kilometers, to help Taiwan create the coastal forest.





Cultivating the next generation of software elite talents.



With our core competency – software to implement corporate social responsibility

Offering software talents multiple development plan in different ages

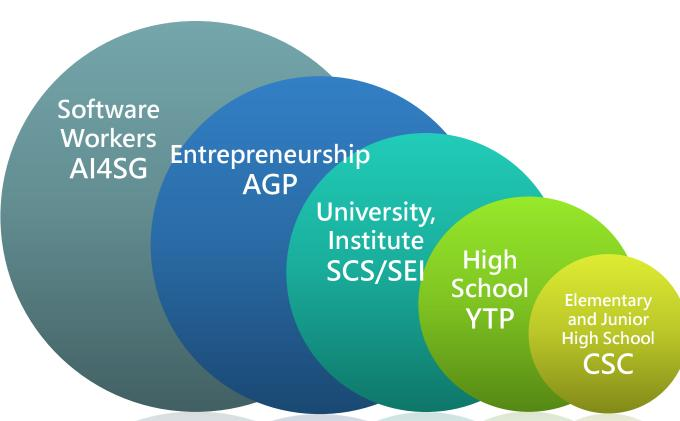
Elementary and Junior High School

SYSTEX CSCENERAL CODING SEEDS CAMP





Making Taiwan's Software Industry Shine



Focus on Software Development and Young Talents Sponsorship

Encouraging Taiwan young generation dare to explore their potential in coding and make themselves shine overseas as well as Taiwan's software industry



Thank You

Contact Us



www.systex.com

SYSTEX精誠集團