

SYSTEX A DATA SOFTWARE COMPANY

## SYSTEX Profile

CFO & Company Spokesman Larry Chung

2022.06.08

### Disclaimer

The information contained in this presentation, including all forward-looking information, is subject to change without notice, whether as a result of new information, future events or otherwise, and Systex Corporation (the "Company") undertakes no obligation to update or revise the information contained in this presentation. No representation or warranty, either expressed or implied, is provided in relation to the accuracy, completeness or reliability of the information contained herein, nor is the information intended to be a complete statement of the Company, markets or developments referred to in this presentation.



# A leading Taiwan-based IT Services Provider

- Employees: 4,200
- Top 100 Service Industry in Taiwan
- More than 50 office locations in Taiwan, China and Hong Kong
- Over 30,000 Enterprise and Public Sector Clients
- Business Focus

Smart Manufacturing, Smart Finance, Smart Healthcare, Smart City, Smart CyberSecurity, Cloud Service

2021 Revenue: USD \$1.06 Billion

### Milestone

1997-2006

### SYSWARE founded in 1997

 Kimo.com spun off from SYSWARE, and later acquired by Yahoo! In 2000

### 2003 SYSTEX IPO

#### 2005

- Merged <u>UCOM</u>, largest IT training center in Taiwan
- Merged with the leading securities and bonds company in the domestic software market – <u>Yu-</u> <u>Lung Co., Ltd.</u>

2007-2012

### 2007 Taiwan's two leading IT Services Corporations "SYSWARE" and "SYSTEX" was consolidated

Acquired <u>Taiwan Electronic</u>
 <u>Data Processing Corporation</u>
 to formally enter the medical information service market

### 2010

- Invested in <u>FORMS SYNTRON</u> for Banking business in China
- Acquired the Taiwan SI companies <u>Taifon</u> and <u>Concord</u> to create an integrated IT services ecosystem.

#### 2011

- Founded <u>SoftMobile</u>, developing mobile APPs
- Invested in **SYSPOWER**

### 2012

 Merged <u>NEXSYS</u> to strengthen leading position in Taiwan payment market 2013-2019

#### 2016

 Invested in <u>Gemini Data</u> with the founder of Splunk for US and global business expansion

### 2018

- Merged <u>Top Information</u> to expand web banking business
- Invested in <u>Retail System</u>
   <u>Co.</u> to reinforce retail market and product strategy
- Invested <u>Dawning</u>
   <u>Technology</u> to expand product portfolio and integrate Marketing Channels

### 2019

- Invested in <u>AlWin</u> to acquire Al-AOI technology and business opportunity
- Merged <u>Zechster</u> Cloud Team for extending AI hybrid cloud service market
- Recognized as Microsoft's 2019 Taiwan Partner of the Year Award

2020-2021

#### 2020

- Founded AI HPC brand <u>GARAOTUS</u> focusing on overseas cloud market
- Invested in <u>Baoruh</u> to enter the internet of vehicles based on 5G communications market
- Invested in **E-Service Information Co.** to develop data driven applications
- Invested in <u>TIST Co.</u>, adding value to social welfare system

### 2021

- Set up Green Technology Center in Shalun Smart Green Energy Science City in Tainan to connect Green Energy Industry Ecosystem partners and provide green solutions for enterprises.
- Invest in hybrid cloud platform in SaaS model as well as public cloud laaS services

### **Professional Service Provider**

Consumer Business

Technical Talents Ratio 75%

Financial Business

Technical Talents Ratio 85%

Digi-Ecosystem Integration

Technical Talents Ratio 80%

Biz Software Service

Technical Talents Ratio 60%

China

Technical Talents Ratio 60%

- Secured the No.1 spot in Taiwan's software industry for over 10 consecutive years by Common Wealth Magazine
- Crowned with 4th Taiwan Mittelstand Award by Industrial Development Bureau,
   Ministry of Economic Affairs, Taiwan
- A Certified Information Security Service Provider by Industrial Development Bureau in 2020
- Awarded APAC TOP 10 HPC Company in 2020 by APAC CIO Outlook Magazine
- Won the IIA International Innovation Award in 2021 by the Enterprise Asia
- Certification
  - ✓ ISO 9001 Quality Management
  - ✓ ISO/CNS 27001 Information Security Management
- ✓ ISO 22301 Business Continuity Management
- ✓ BS 10012 Personal Information Management
- ✓ ISO 20000-1 IT Service Management





## Cross Border / Industry Operating Organizations

**Enterprise** 

**Branch** 

## Consumer Business

Digital Innovation Application

Distribution & Payment Sales

**Omni-channel & Digital Business Applications** 

Data Management Integration Service

**Nexsys** 

**SYSTEX Solutions** 

**E-Service Information** 

## Financial Business

**Enterprise Business** 

Technology & Innovation Service

Financial Big Data Center

**SYSPOWER** 

Softmobile

Concord

**Naturint** 

**Top Information** 

### Digi-Ecosystem Integration

**International Software** 

**Knowledge Product** 

**Distribution Center** 

Digital Software Integration

**Intelligent Integration** 

Greater Central & Southern Taiwan

Al & Cloud Business Strategy

**Taifon Computer** 

**TIST** 

uniXecure

## Biz Software Service

Cloud Business
(SYSTEX Software)

Software Integration & Service(SYSTEX Software)

Commercial Software Service(SYSTEX Software)

### China

**SYSTEX China** 

SYSTEX Information(SH)

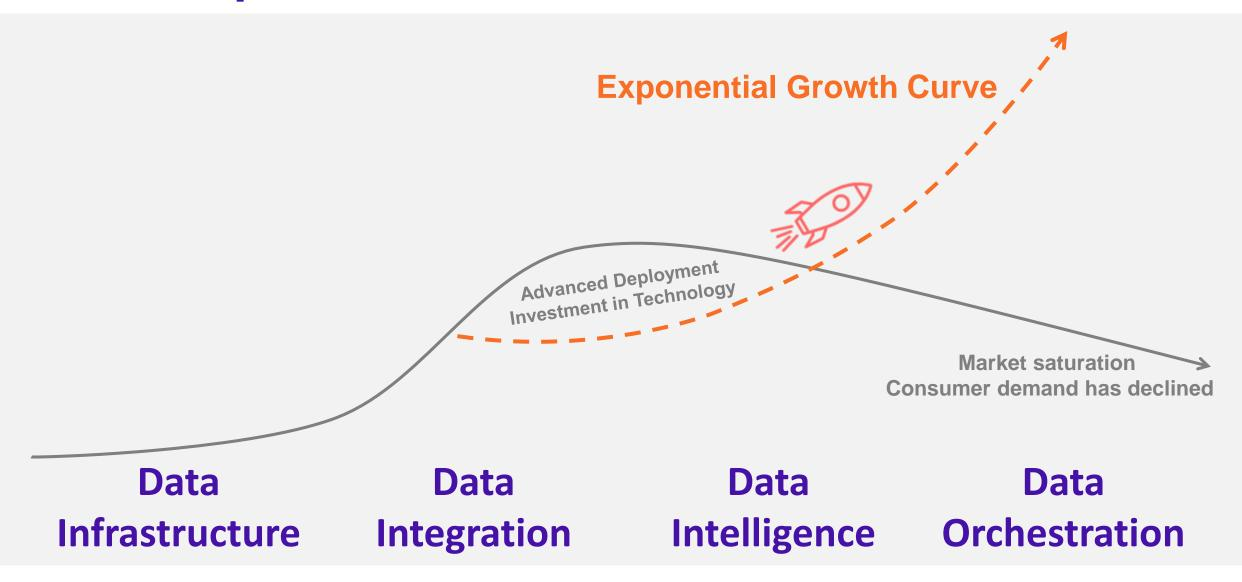
**Rainbow Tech** 

Sysware Shenlong Info

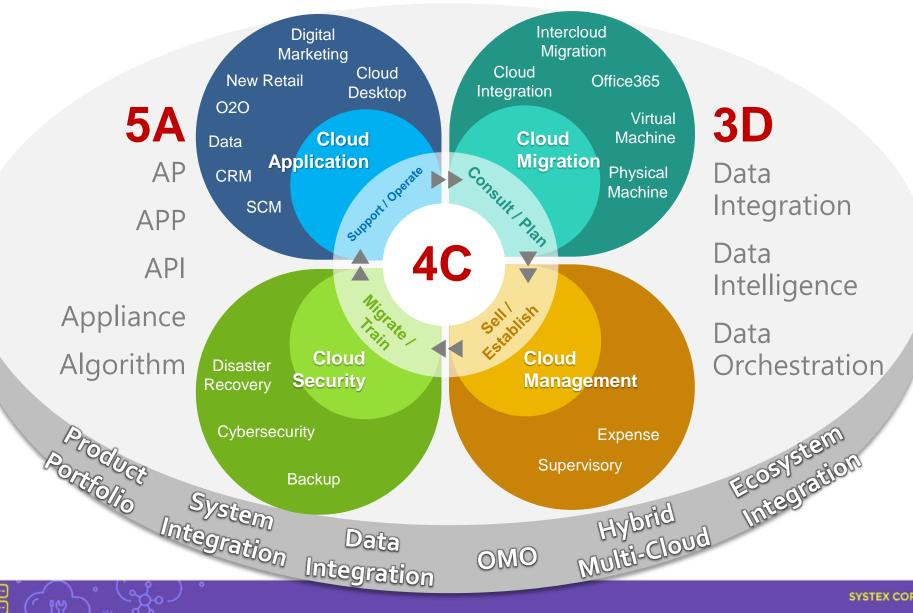
SYSTEX Information(HK)



## **Exponential Business Growth Curve**



## Core Competence: 5A@4C.3D



### **Data Orchestration**

DataSoftwareAlgorithmData<br/>IntegrationData<br/>IntelligenceData<br/>OrchestrationData ConsolidationOnline Merge OfflineHybrid Multi-Cloud



Virtualization



Container



**Micro services** 

Hybrid Multi-Cloud

### **Cross-Border Innovations**



### **Smart Green Tech**

Co-creating a sustainable environment



### **Smart Security**

Continuous, Effectiveness, Cyber **Security Eco-system Integration** 



### **Smart E-commerce**

Post-pandemic era: Importance of a Zero-Touch Economy



### **Smart Manufacturing**

**Key processing/ heterogeneous** data Integration



### **Smart Finance**

**Integration of Fintech Innovation** 



### **Smart City**

**Smart Service, Better Life** 



### **Smart Healthcare**

**Comprehensive Medical Care Solutions** 










## Global Ecosystem Partners



SYSTEX CORPORATION











































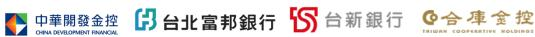
## **Industry Clients**

### **Financial**













































TECO 東元電機 (Micron)









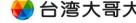
















































































Medical















**Education** 













**Utilities** 







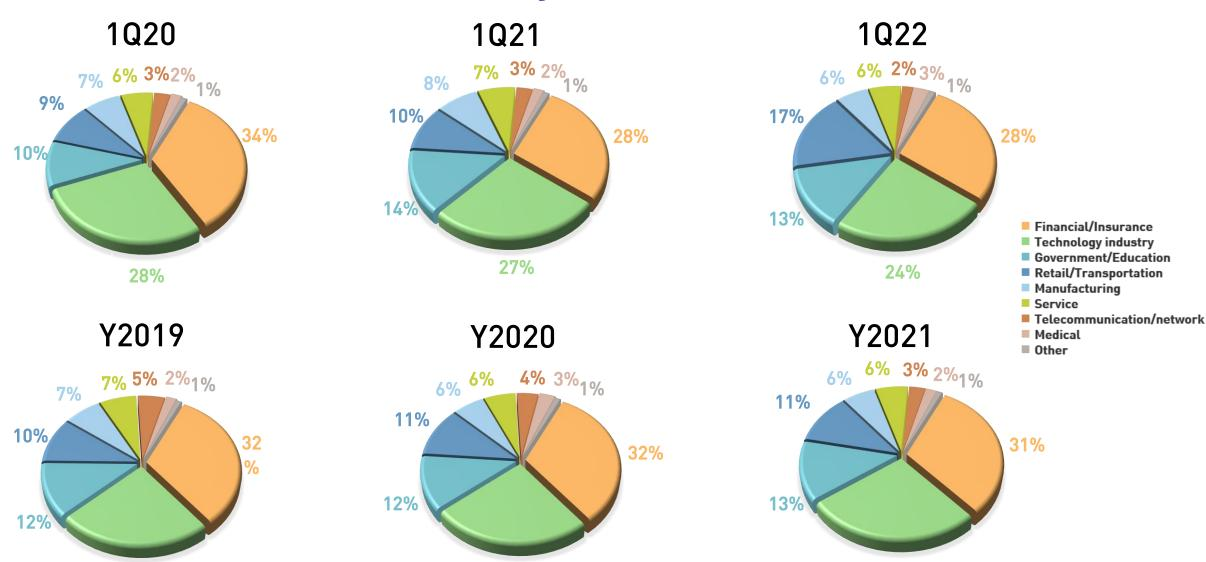








## Revenue breakdown by industrial classification



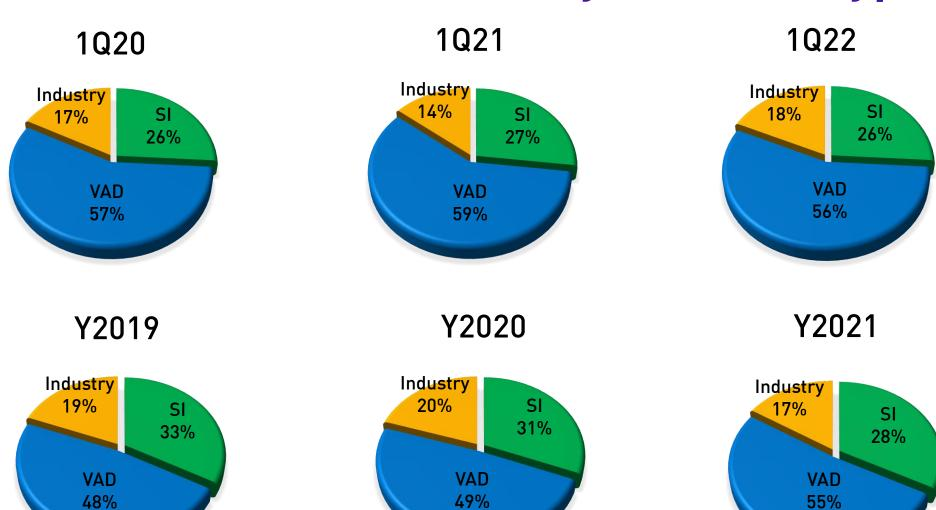
25%



24%

27%

## Revenue breakdown by business type

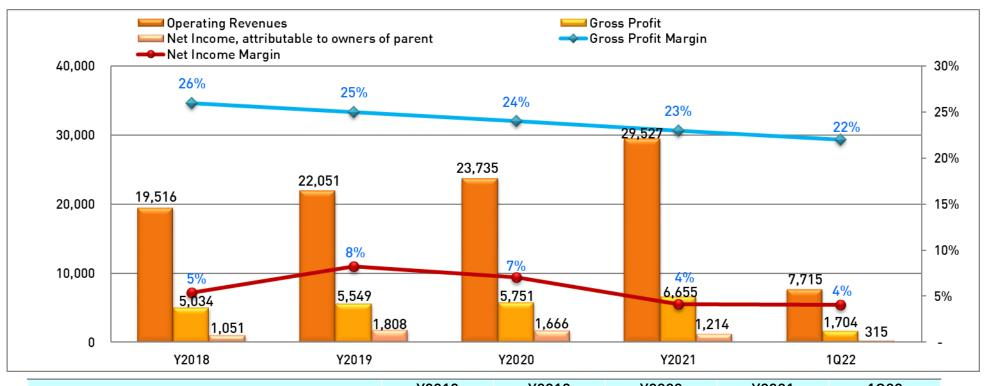


## **BALANCE SHEETS**

	-					
ITEM	2022/3/31	%	2021/12/31	%	2021/3/31	%
ash and cash equivalents	3,663	14%	4,068	15%	3,439	16%
urrent financial assets at fair value through profit or loss	4,103	16%	4,564	<b>17</b> %	2,861	13%
rade and other current receivables	5,016	<b>19</b> %	4,856	<b>19</b> %	4,330	19%
ventories	3,794	14%	3,251	12%	3,108	14%
ther current assets	2,536	<b>9</b> %	2,534	10%	1,913	8%
otal current assets	19,112	<b>72</b> %	19,273	<b>73</b> %	15,651	<b>70</b> %
inancial assets at fair value through profit or loss - non-current	1,843	<b>7</b> %	1,700	<b>6</b> %	1,708	8%
inancial assets at fair value through other comprehensive income - non-current	279	1%	302	1%	163	1%
inancial assets measured at amortized cost- non-current	500	<b>2</b> %	500	<b>2</b> %	500	<b>2</b> %
vestments accounted for using equity method	1,786	<b>7</b> %	1,782	<b>7</b> %	1,158	<b>5</b> %
roperty, plant and equipment	2,113	8%	2,088	8%	2,087	<b>9</b> %
ight-of-use assets	309	1%	277	1%	335	2%
itangible assets	131	-	136	-	218	1%
otal other non-current assets	465	2%	502	2%	514	2%
otal non-current assets	7,426	28%	7,287	27%	6,683	30%
otal assets	26,538	100%	26,560	100%	22,334	100%
hort-term loans	1,670	6%	1,260	5%	1,271	6%
otes and accounts payable	4,255	16%	4,341	16%	3,356	15%
ther current liabilities	2,941	11%	3,659	14%	2,864	13%
otal current liabilities	8,865	33%	9,260	35%	7,491	34%
onds payable	3,000	11%	3,000	11%	0	_
remium (discount) on bonds payable	(5)	_	(6)	_	0	_
ong-term loans	86	_	88	_	90	_
ther non-current liabilities	388	2%	407	2%	411	2%
otal non-current liabilities	3,469	13%	3,489	13%	501	2%
otal liabilities	12,334	46%	12,749	48%	7,992	36%
otal share capital	2,694	10%	2,694	10%	2,694	12%
apital surplus	6,602	25%	6,606	25%	6,491	<b>29</b> %
etained earnings	6,167	23%	5,860	22%	6,528	29%
ther equity	(584)	-2%	(729)	-3%	(659)	-3%
reasury shares	(928)	-3%	(928)	-3%	(928)	-4%
otal equity attributable to owners of Corporation	13,951	53%	13,503	51%	14,126	63%
on-controlling interests	252	1%	308	1%	216	1%
on controlling interests  otal liabilities and equity	26,538	100%	26,560	100%	22,334	100%
ook Value Per Share	56.26		54.45		56.97	

## **Historical INCOME STATEMENT**

UNIT : NT\$ million,%



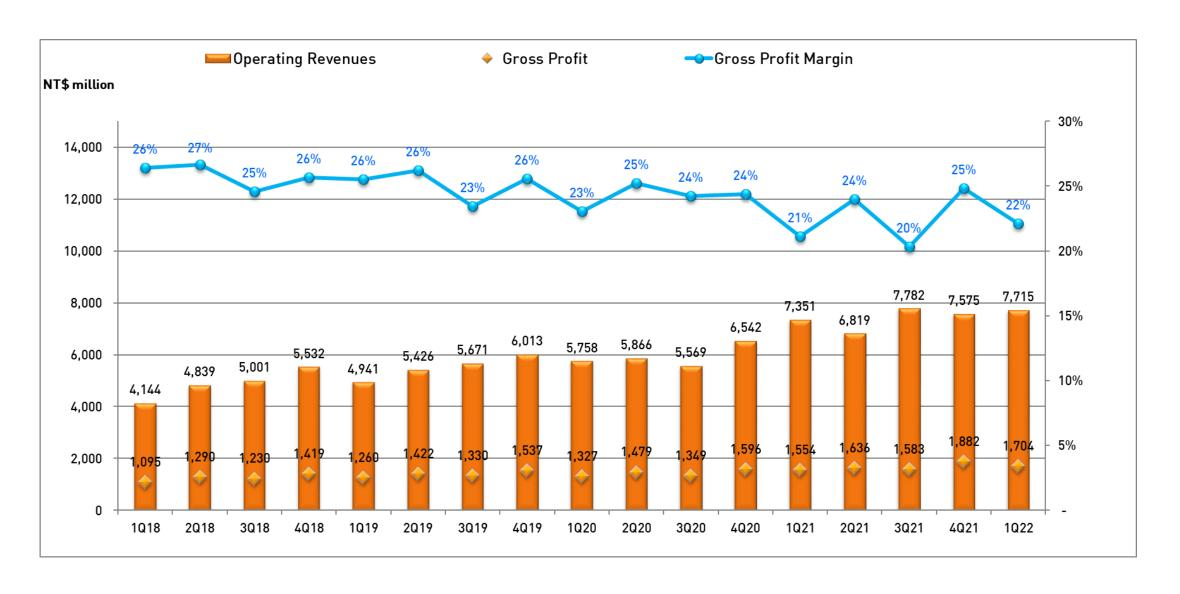
	Y2018	Y2019	Y2020	Y2021	1Q22
Operating Revenues	19,516	22,051	23,735	29,527	7,715
Gross Profit	5,034	5,549	5,751	6,655	1,704
Gross Profit Margin	26%	25%	24%	23%	22%
Operating Expenses	4,346	4,942	4,826	5,522	1,340
Operating Income	688	607	925	1,133	364
Operating Income Margin	3%	3%	4%	4%	5%
Non-Operating Items	553	1,596	926	318	21
Net Income, attributable to owners of parent	1,051	1,808	1,666	1,214	315
Net Income Margin	5%	8%	<b>7</b> %	4%	4%
EPS	4.27	7.31	6.72	4.90	1.27

### **INCOME STATEMENT**

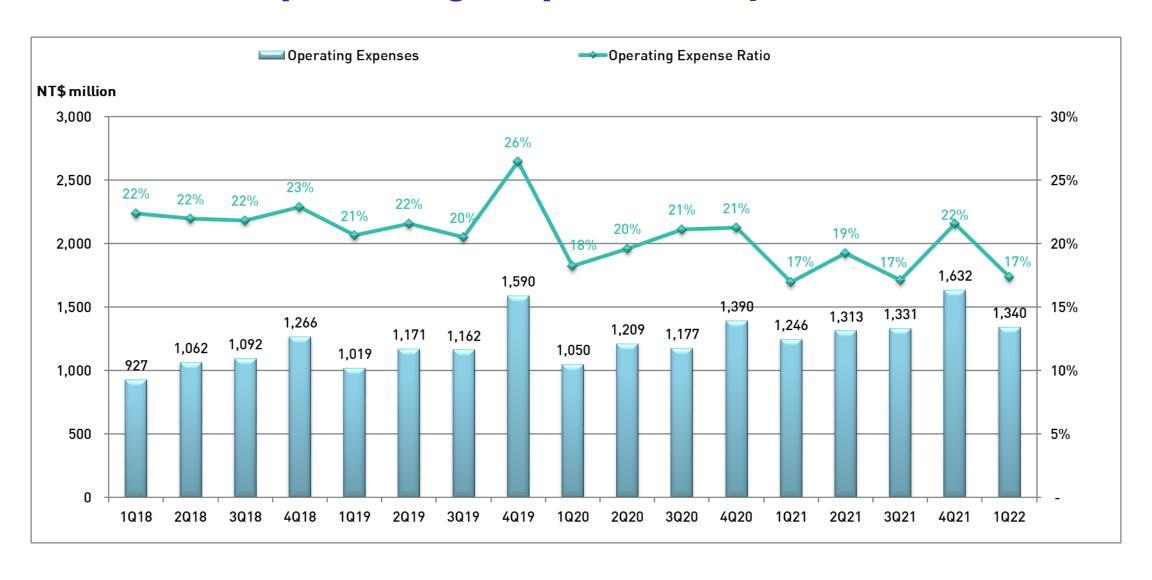
UNIT: NT\$ million,%

ITEM	1Q22	4Q21	DIFF	1Q21	DIFF
Operating Revenues	7,715	7,575	140	7,351	364
Operating Costs	6,011	5,693	318	5,797	214
Gross Profit	1,704	1,882	(178)	1,554	150
Gross Profit Margin	22%	25%	-3%	21%	1%
Operating Expenses	1,340	1,632	(292)	1,246	94
Operating Income	364	250	114	308	56
Operating Income Margin	5%	3%	2%	<b>4</b> %	1%
Non-Operating Items (Notes 1 )	21	<b>(71)</b>	92	249	(228)
Income Before Income Tax	385	179	206	557	(172)
Income Tax Expense	68	31	37	52	16
Net Income	317	148	169	505	(188)
Net Income, attributable to non-controlling interests	2	5	(3)	1	1
Net Income, attributable to owners of parent	315	143	172	504	(189)
EPS	1.27	0.58	0.69	2.03	(0.76)
Notes1 : Non-Operating Items					
netser intelligence.	1Q22	4Q21	DIFF	1Q21	DIFF
Interest income and expense	(11)	(10)	(1)	1	(12)
Share of profit of associates	(1)	37	(38)	9	(10)
Gains on disposals of investments	1	30	(29)	11	(10)
Gains on financial assets at fair value through profit or loss	10	36	(26)	217	(207)
Dividend income	0	2	(2)	0	0
Foreign exchange gain(loss) , net	2	3	(1)	2	0
Gain (loss) on disposal of property, plant and equipment, net	(0)	6	(6)	0	(0)
Impairment loss on l assets	0	(168)	168	0	0
Other non-operating income and expenses	20	(7)	27	9	11
Total non-operating income and expenses	21	(71)	92	249	(228)

## Consolidated Operating Revenues & Gross Profit Margin



## Operating Expenses By Quarter



## **Corporate Sustainability**



Awarded "the Merit Unit of Green Procurement and Green Consumption Promotion" in 2020 by Environmental Protection Administration, Executive Yuan, R.O.C (Taiwan)

Awarded "the Merit Organization of Green Procurement" in 2020 by Department of Environmental Protection, Taipei City Government



Established the energy management system and obtained the ISO certifications for implementing the environmental sustainability.



- ✓ ISO 14001 Environmental Management Systems
- √ ISO 14064-1 Greenhouse Gases Part 1: Specification with Guidance
- ✓ ISO 50001 Energy Management Systems
- ✓ ISO 45001 Occupational Health and Safety Management Systems



Recognized as "isports Enterprise" by Sports Administration, MOE

Crowned the "Happiness Enterprise" in IT industry category by 1111 Job Bank

Awarded "the Best companies to work for in Asia" by HR Asia



Awarded "Sustainability Reporting Bronze Prize" and "The CSR Leadership Prize" in Taiwan Corporate Sustainability Award, also received the Silver Prize in Taiwan Sustainability Action Award, in recognition of the contribution to the society.



Al+ Generator Program is listed as an International Startup Incubator by Small and Medium Enterprise Administration, MOEA

Al for Social Good Award awarded the Tech for Social Good Prize in the 5th PwC CSR Impact Award in 2021



The CSR Project, Young Turing Program, crowned the Silver Prize in the 4th PwC CSR Impact Award, and The Model Award in CSR Award by a prestigious CSR organization, Global Views Monthly, in Taiwan.

## Making Good Changes for Our World

#### 2014

Started SYSTEX Elite Internship which aims to nurture university/graduate students by offering summer internships program

#### 2015

Kicked off "Data for Social Good" project, using data to solve social issues

#### 2017

Al+ Generator Program, supporting startups to speed up market fit and go global



2020



Coding Seeds Camp, focusing on sparking engineering education for school kids

#### 2019

Action Intelligence for Social Goods Award, encouraging organizations to utilize technology to create impact





### 2014-2016

### 2016

Founded Young Turing Program to encourage high school students to devote themselves to programming and try to fix social problems







2017-2020

Donated NTD 3 million to help NTNU / national athletes enhance their performance to the next level through AI and data analysis





Gemini Data launched "Gemini Explore" to assist global Developed epidemic investigation system to help track and analyze the correlation of the confirmed cases

### 2021

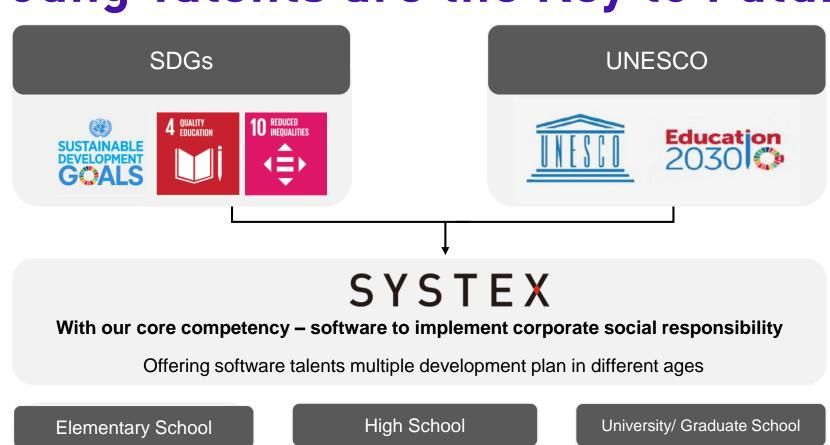
Sponsored two rural elementary and junior high school students to elevate their reading comprehension ability through online self-learning platform

Donated NTD 2 million to NTNU MASTER Men's Basketball team, to support their daily training program.

Cooperated with NYCU to contribute and foster future BioTIC research talent



## Young Talents are the Key to Future













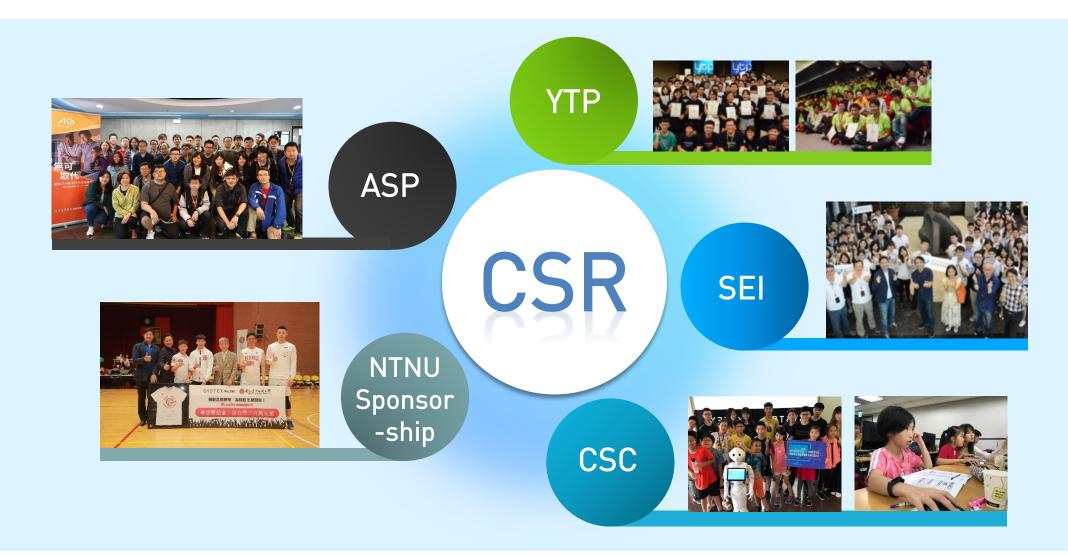








## **Cultivating Software Talents for Taiwan**



## SYSTEX A DATA SOFTWARE COMPANY



## **Thank You**