# SYSTEX Profile

CFO & COMPANY SPOKESMAN LARRY CHUNG 2021.09.03

## Disclaimer

The information contained in this presentation, including all forward-looking information, is subject to change without notice, whether as a result of new information, future events or otherwise, and Systex Corporation (the "Company") undertakes no obligation to update or revise the information contained in this presentation. No representation or warranty, either expressed or implied, is provided in relation to the accuracy, completeness or reliability of the information contained herein, nor is the information intended to be a complete statement of the Company, markets or developments referred to in this presentation.



# A leading Taiwan-based IT Services Provider

- Employees: 4,000 (as of Jan., 2021)
- Top 100 Service Industry in Taiwan
- More than 50 office locations in Taiwan, China and Hong Kong
- Over 30,000 Enterprise and Public Sector Clients
- Business Focus
   Smart Manufacturing, Smart Finance, Smart Healthcare, Smart City,
   Smart CyberSecurity
- 2020 Revenue: USD \$803 Million

## Milestone

## SYSWARE founded in 1997

Kimo.com spun off from SYSWARE, and later acquired by Yahoo! In 2000

## 2003 SYSTEX IPO

## 2005

Merged <u>UCOM</u>, largest IT training center in Taiwan Merged with the leading securities and bonds company in the domestic software market – <u>Yu-Lung Co., Ltd.</u>

#### 2016

Invested in <u>Gemini Data</u> with the founder of Splunk for US and global business expansion 2018

Merged <u>Top Information</u> to expand web banking business
Invested in <u>Retail System Co.</u> to reinforce retail market and product strategy
Invested <u>Dawning Technology</u> to expand product portfolio and integrate Marketing Channels
2019

Invested in <u>AlWin</u> to acquire Al-AOI technology and business opportunity Merged <u>Zechster</u> Cloud Team for extending Al hybrid cloud service market Won Microsoft's 2019 Taiwan Partner of the Year Award

1997-2006

2007-2012

2013-2019

2020

## 2007 Taiwan's two leading IT Services Corporations "SYSWARE" and "SYSTEX" was consolidated

Acquired <u>Taiwan Electronic Data Processing Corporation</u> to formally enter the medical information service market

#### 2010

Invested in <u>FORMS SYNTRON</u> for Banking business in China Acquired the Taiwan SI companies <u>Taifon</u> and <u>Concord</u> to create an integrated IT services ecosystem.

## 2011

Founded <u>SoftMobile</u>, developing mobile APPs Invested in **SYSPOWER** 

## 2012

Merged **NEXSYS** to strengthen leading position in Taiwan payment market

Founded AI HPC brand **GARAOTUS** focusing on overseas cloud market Invested **Baoruh** to enter the internet of vehicles based on 5G communications market

Invested **E-Service Information Co.** to develop data driven applications Invested **TIST Co.**, adding value to social welfare system

## **Professional Service Provider**

## Consumer Business

Technical Talents Ratio 75%

Financial Business

Technical Talents Ratio 85%

Digi-Ecosystem Integration

Technical Talents Ratio 80%

Biz Software Service


Technical Talents Ratio 60%

## China

Technical Talents Ratio 60%

- Secured the No.1 spot in Taiwan's software industry for over 10 consecutive years by Common Wealth Magazine
- Crowned with 4th Taiwan Mittelstand Award by Industrial Development Bureau,
   Ministry of Economic Affairs, Taiwan
- A Certified Information Security Service Provider by Industrial Development Bureau in 2020
- Awarded APAC TOP 10 HPC Company in 2020 by APAC CIO Outlook Magazine
- Certification
  - ✓ ISO 9001 Quality Management
  - ✓ ISO 27001 Information Security Management
- ✓ ISO 23001 Business Continuity Management
- ✓ BS 10012 Personal Information Management





# Cross Border / Industry Operating Organizations

Enterprise

**Branch** 

## Consumer Business

Digital Innovation Application

Distribution & Payment Sales

Omni-channel & Digital Business Applications

Data Management Integration Service

Nexsys

**SYSTEX Solutions** 

**E-Service Information** 

## Financial Business

**Enterprise Business** 

Technology & Innovation Service

Financial Big Data Center

**SYSPOWER** 

Softmobile

**TEDPC** 

Concord

**Naturint** 

**Top Information** 

## Digi-Ecosystem Integration

**International Software** 

**Knowledge Product** 

**Distribution Center** 

Digital Software Integration

**Intelligent Integration** 

Greater Central & Southern Taiwan

Al & Cloud Business Strategy

**Taifon Computer** 

**TIST** 

# Biz Software Service

**SYSTEX Software** 

Software Integration & Service(SYSTEX Software)

Commercial Software Service(SYSTEX Software)

## China

**SYSTEX China** 

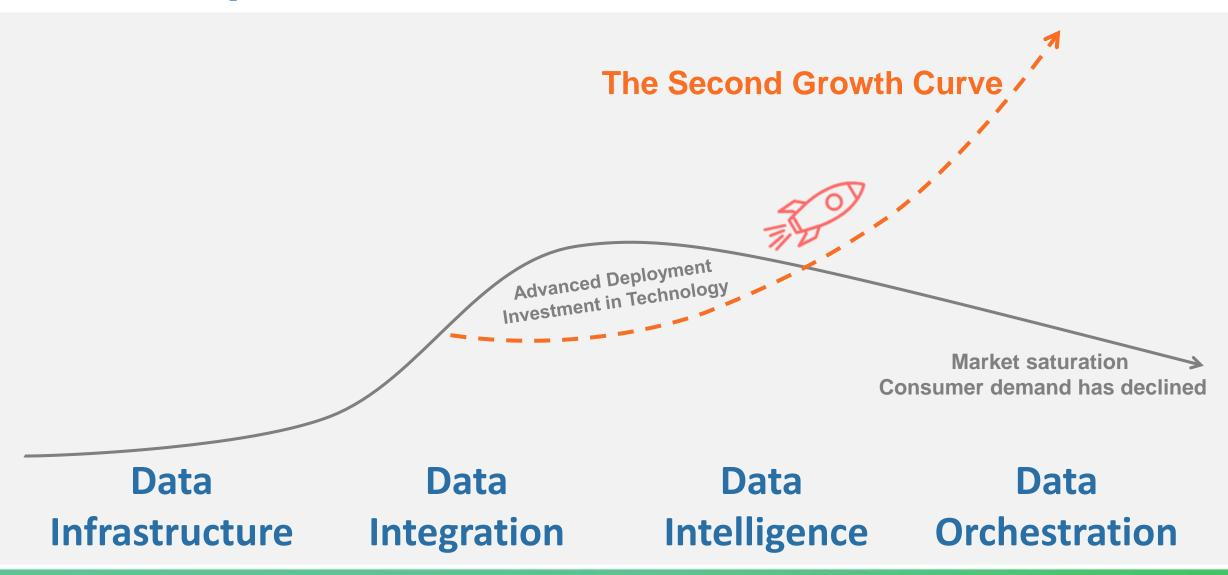
SYSTEX Information(SH)

**Rainbow Tech** 

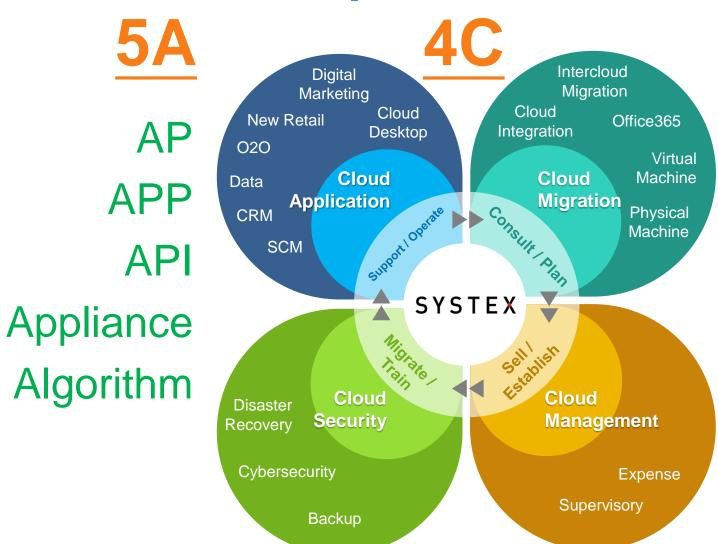
Sysware Shenlong Info

SYSTEX Information(HK)

# **Exponential Business Growth Curve**



# Core Competence: 5A@4C.3D



<u>3D</u>

Data Integration

Data Intelligence

Data Orchestration

## **Data Orchestration**

Data MonetizationData InsightData GovernanceData IntegrationData IntelligenceData OrchestrationSoftwareData Algorithm

Hybrid Multi-Cloud



Virtualization



Container



Micro services

# 5 Key Application Aspects

# Smart Manufacturing

Key processing/ heterogeneous data Integration

- ✓ 3D War Room
- Global Distributor Inquiry System
- Production Information and Raw Material Management System
- ✓ AI-Driven IT/OT/IoT Security
- ✓ AI-AOI
- ✓ AR Smart Maintenance
- ✓ Quality-Control & Data Analytics Platform
- Product Quality Prediction and Optimization

## **Smart City**

Smart Service,
Better Life

- ✓ Shop Push Marketing
- ✓ Smart School
- Virtual and Real Citizen Card Applications
- Infectious Disease Reporting System
- ✓ Digital Archive
- ✓ Omni-Payments
- ✓ Self-Service Ordering/ Vender Machine
- Al Robot/ Facial Recognition
- ✓ Visitor Flow Analysis

## **Smart Finance**

Integration of Fintech Innovation

- ✓ CRM System
- ✓ Robo-advisor
- Service Robots
- ✓ TA Robot
- Al-based Customer Service
- ✓ Mobile Payment
- ✓ Digital Insurance
- Anti-Money Laundering
- AI-Based Fraud Detection
- Interactive Marketing

## **Smart Security**

Continuous, Effectiveness, Cyber Security Eco-system Integration


- ✓ Continuous Adaptive Risk/Trust Assessment
- ✓ Cyber Center Operation
- ✓ Blue Team Exercise
- ✓ Human Error Insight System / Social Engineering Solution
- Cyber SecuritySolutions Distribution
- ✓ Cyber Security Assessment Check
- ✓ GCB Deployment and Management

## **Smart Healthcare**

Comprehensive Medical Care Solutions

- NLP Chatbots for Healthcare
- Al-powered Cloud Service for Healthcare
- SarcopeniaAssessment Tools
- ✓ OSCE Online Examination System
- ✓ Ward Round APP
- ✓ Health Insurance e-Examination Platform
- ✓ HIS/PACS

# Global Ecosystem Partners



Infoblox 💸

**RAPID** 

(<del>C)</del> Lock

Microsoft

FireEye CROWDSTRIKE

splunk>

MobileIron

**vm**ware

# **Industry Clients**

## **Financial**













































TECO 東元電機 (Micron)







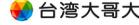














































































Medical















**Education** 

















**Utilities** 







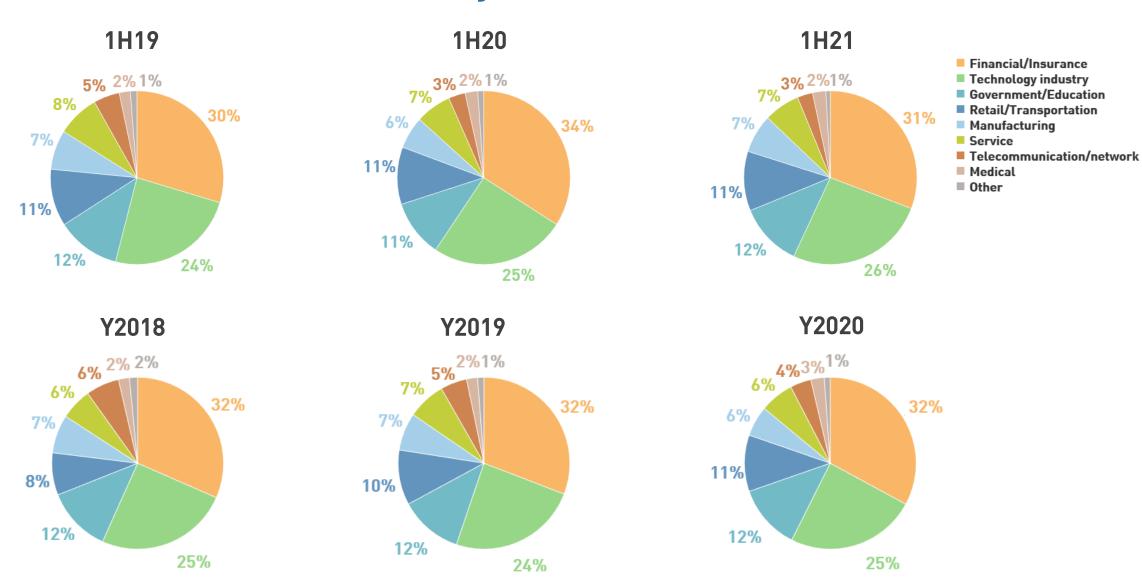




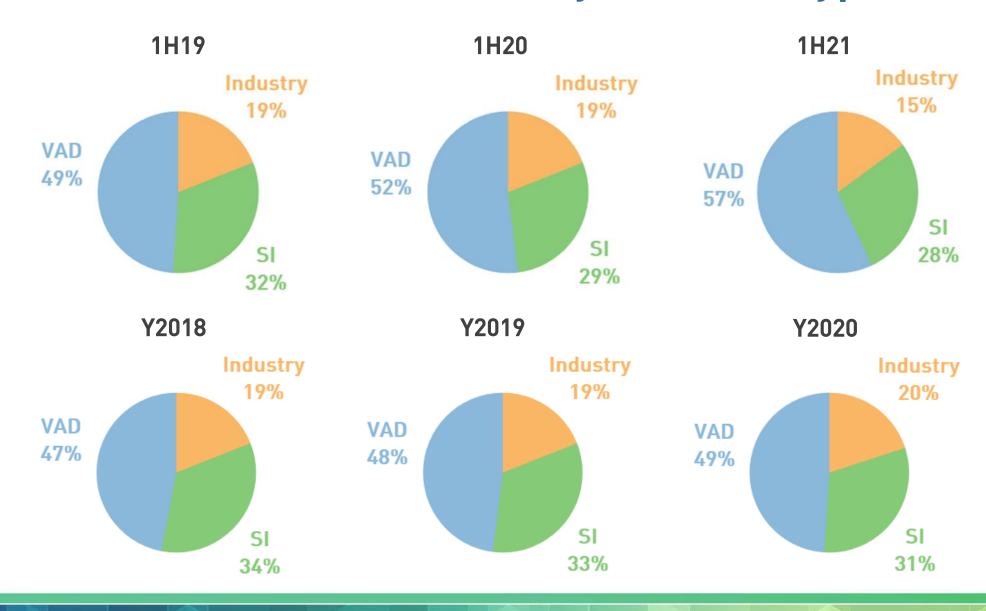




## Revenue breakdown by industrial classification



## Revenue breakdown by business type

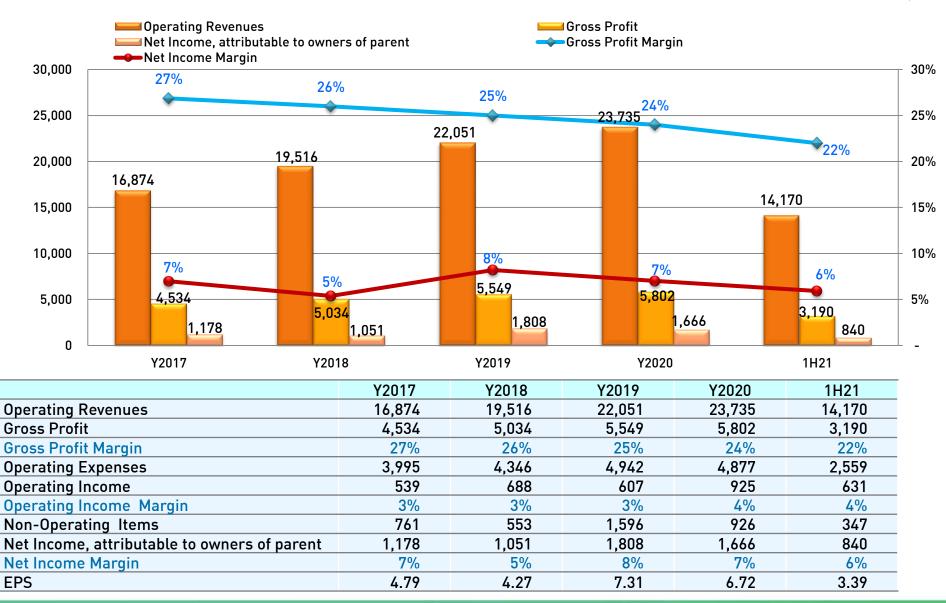


## **BALANCE SHEETS**

ITEM	2021/6/30	%	2020/12/31	%	2020/6/30	%
Cash and cash equivalents	3,793	16%	3,590	16%	2,964	14%
Current financial assets at fair value through profit or loss	2,661	11%	3,243	<b>15</b> %	3,289	15%
Trade and other current receivables	4,679	<b>19</b> %	3,795	<b>17</b> %	3,862	18%
Inventories	3,578	15%	3,166	14%	3,165	15%
Other current assets	2,214	<b>9</b> %	1,832	<b>9</b> %	1,950	8%
Total current assets	16,924	<b>70</b> %	15,626	<b>71</b> %	15,274	<b>70</b> %
Financial assets at fair value through profit or loss - non-current	1,658	<b>7</b> %	1,575	<b>7</b> %	1,512	<b>7</b> %
Financial assets at fair value through other comprehensive income - non-current	255	1%	683	<b>3</b> %	961	<b>4</b> %
Financial assets measured at amortized cost- non-current	500	2%	500	<b>2</b> %	500	<b>2</b> %
Investments accounted for using equity method	1,682	<b>7</b> %	656	3%	822	4%
Property, plant and equipment	2,107	<b>9</b> %	2,099	10%	2,071	10%
Right-of-use assets	295	1%	260	1%	294	1%
Intangible assets	220	1%	131	1%	99	1%
Total other non-current assets	492	2%	499	2%	401	1%
Total non-current assets	7,209	30%	6,403	<b>29</b> %	6,660	30%
Total assets	24,133	100%	22,029	100%	21,934	100%
Short-term loans	1,810	<b>7</b> %	797	4%	603	3%
Notes and accounts payable	4,308	18%	3,639	16%	3,782	<b>17</b> %
Other current liabilities	4,249	18%	3,407	16%	4,101	18%
Total current liabilities	10,367	43%	7,843	36%	8,486	38%
Long-term loans	91	-	100	-	95	1%
Other non-current liabilities	395	2%	437	<b>2</b> %	502	2%
Total non-current liabilities	486	2%	537	2%	597	3%
Total liabilities	10,853	45%	8,380	38%	9,083	41%
Total share capital	2,694	11%	2,694	12%	2,694	13%
Capital surplus	6,491	<b>27</b> %	6,494	<b>29</b> %	6,407	<b>29</b> %
Retained earnings	5,518	23%	6,018	<b>27</b> %	5,219	24%
Other equity	(660)	-3%	(769)	-3%	(605)	-3%
Treasury shares	(928)	-4%	(928)	-4%	(928)	-4%
Total equity attributable to owners of Corporation	13,115	54%	13,509	61%	12,787	59%
Non-controlling interests	166	1%	140	1%	64	-
Total liabilities and equity	24,133	100%	22,029	100%	21,934	100%
Book Value Per Share	52.89		54.48	_	51.56	

## **Historical INCOME STATEMENT**

UNIT: NT\$ million,%

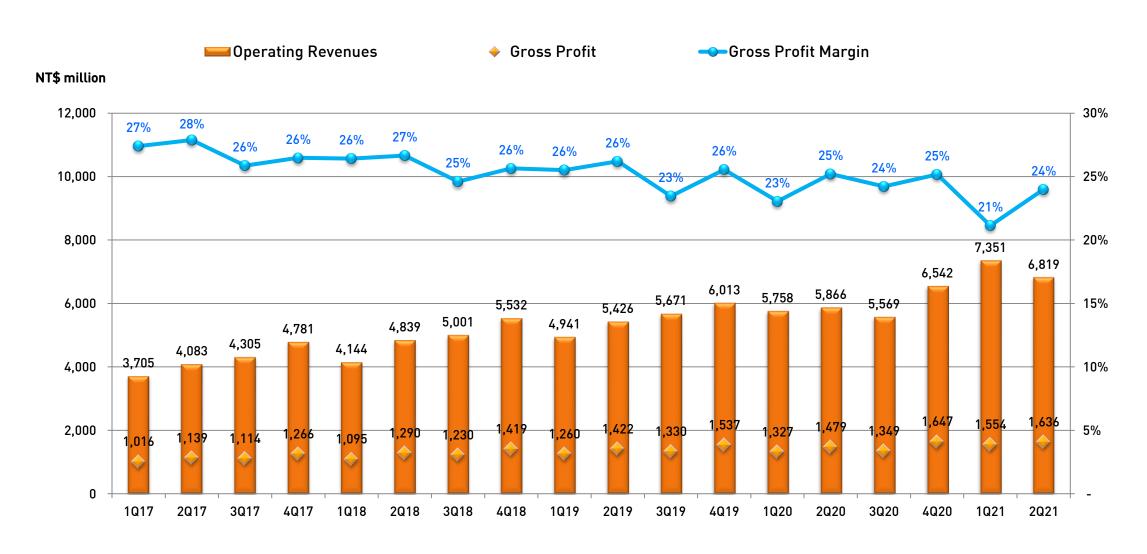


## **INCOME STATEMENT**

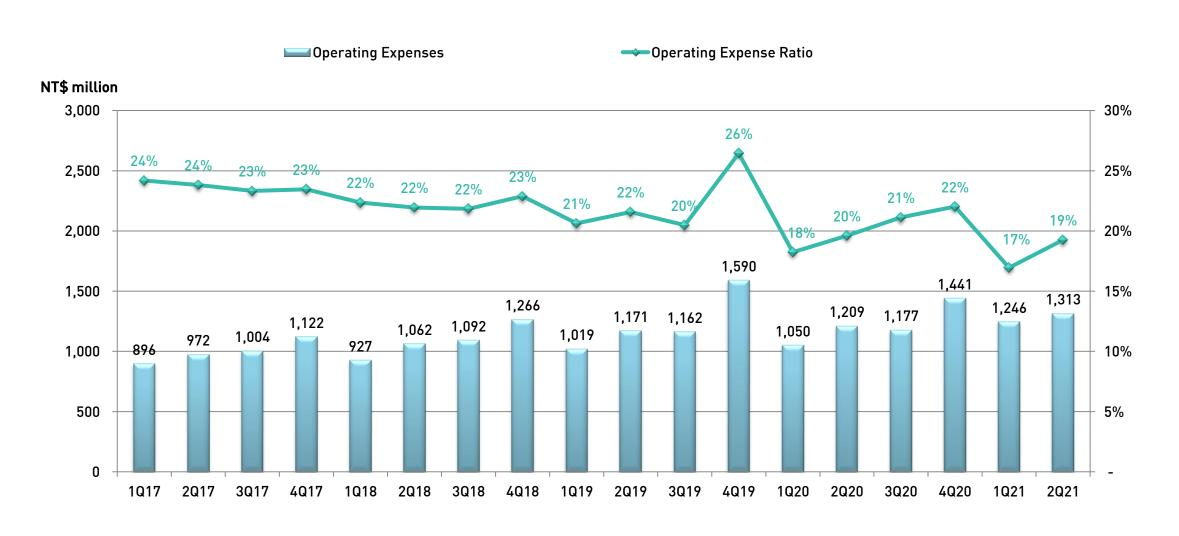
UNIT: NT\$ million,%

ITEM	2Q21	1Q21	DIFF	2Q20	DIFF	1H21	1H20	DIFF
Operating Revenues	6,819	7,351	(532)	5,866	953	14,170	11,624	2,546
Operating Costs	5,183	5,797	(614)	4,387	796	10,980	8,818	2,162
Gross Profit	1,636	1,554	82	1,479	157	3,190	2,806	384
Gross Profit Margin	24%	21%	3%	25%	-1%	22%	24%	-2%
Operating Expenses	1,313	1,246	67	1,209	104	2,559	2,259	300
Operating Income	323	308	15	270	53	631	547	84
Operating Income Margin	<b>5</b> %	4%	1%	5%	-	4%	<b>5</b> %	-1%
Non-Operating Items (Notes 1 )	98	249	(151)	560	(462)	347	390	(43)
Income Before Income Tax	421	557	(136)	830	(409)	978	937	41
Income Tax Expense	84	52	32	64	20	137	111	26
Net Income	337	505	(168)	766	(429)	841	825	16
Net Income, attributable to non-controlling interests	0	1	(1)	4	(4)	1	4	(2)
Net Income, attributable to owners of parent	337	504	(167)	762	(425)	840	822	18
EPS	1.36	2.03	(0.67)	3.07	(1.71)	3.39	3.31	0.08
Notes1 : Non-Operating Items								
	2Q21	1Q21	DIFF	2Q20	DIFF	1H21	1H20	DIFF
Interest income and expense	0	1	(0)	0	0	1	1	0
Share of profit of associates	65	9	57	23	42	74	22	52
Gains on disposals of investments	2	11	(9)	90	(88)	13	94	(81)
Gains on financial assets at fair value through profit or loss	14	217	(203)	399	(385)	231	220	11
Dividend income	0	0	0	34	(34)	0	34	(34)
Foreign exchange gain(loss) , net	8	2	7	2	6	10	(4)	14
Impairment loss on l assets	0	0	0	0	0	0	0	0
Other non-operating income and expenses	9	9	(0)	12	(3)	18	23	(5)
Total non-operating income and expenses	98	249	(151)	560	(462)	347	390	(43)

## Consolidated Operating Revenues & Gross Profit Margin



## Operating Expenses By Quarter



# **Corporate Sustainability**



Awarded "the Merit Unit of Green Procurement and Green Consumption Promotion" in 2020 by Environmental Protection Administration, Executive Yuan, R.O.C(Taiwan)



Awarded "the Merit Organization of Green Procurement" in 2020 by Department of Environmental Protection, Taipei City Government





Passes ISO 14001 -Environmental Management Systems and ISO 14064-1 -Greenhouse Gases Part 1: Specification with Guidance.



The CSR Project, Young Turing Program, crowned the Silver Prize in the 4th PwC CSR Impact Award in 2020, and The Model Award in CSR Award by Global Views Monthly in 2021.



Al+ Generator Program is listed and accepted as an International Startup Incubator by Small and Medium Enterprise Administration, Minister of Economic Affairs



Encourage employees to exercise and has been recognized as "isports Enterprise" which was acknowledged by Sports Administration, MOE

Crowned the "Happiness Enterprise" in IT industry category by 1111 Job Bank

# Making Good Changes for Our World

#### 2014

Started SYSTEX Elite Internship which aims to nurture university/graduate students by offering summer internships program

#### 2015

Kicked off "Data for Social Good" project, using data to solve social issues

#### 2017

Al+ Generator Program, supporting startups to speed up market fit and go global





Coding Seeds Camp, focusing on engineering enlightenment education for school kids

#### 2019

Action Intelligence for Social Good Award, encouraging organizations to utilize technology to make the world better





2014-2016

#### 2016

Held Young Turing Program to encourage high school students devote themselves to programming and try to fix society problems







2017-2020

2020

Donated NTD 3 million to help NTNU / national athletes enhance their performance to the next level through software and data analysis





Gemini Data launched "Gemini Explore" to assist global epidemic investigation organizations to track and analyze the correlation of the confirmed cases

## 2021

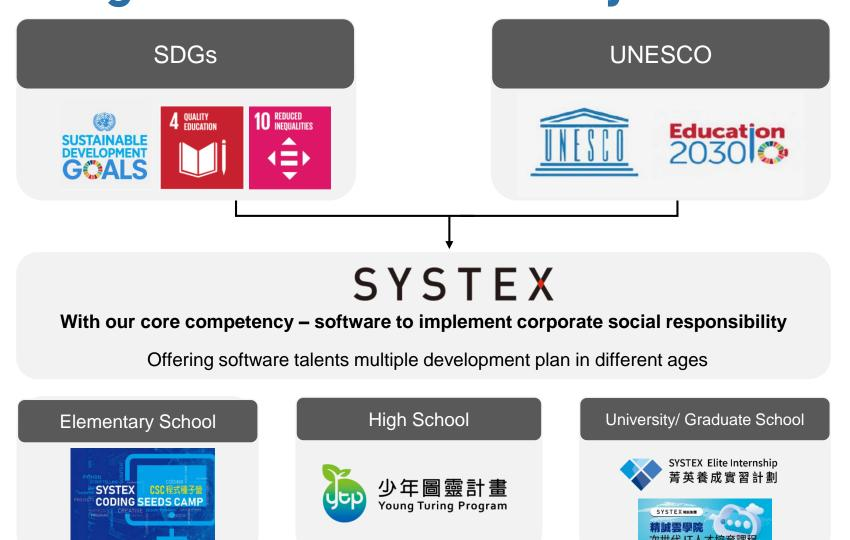
Sponsored two rural elementary and junior high school students to elevate their reading comprehension ability through online self-learning platform



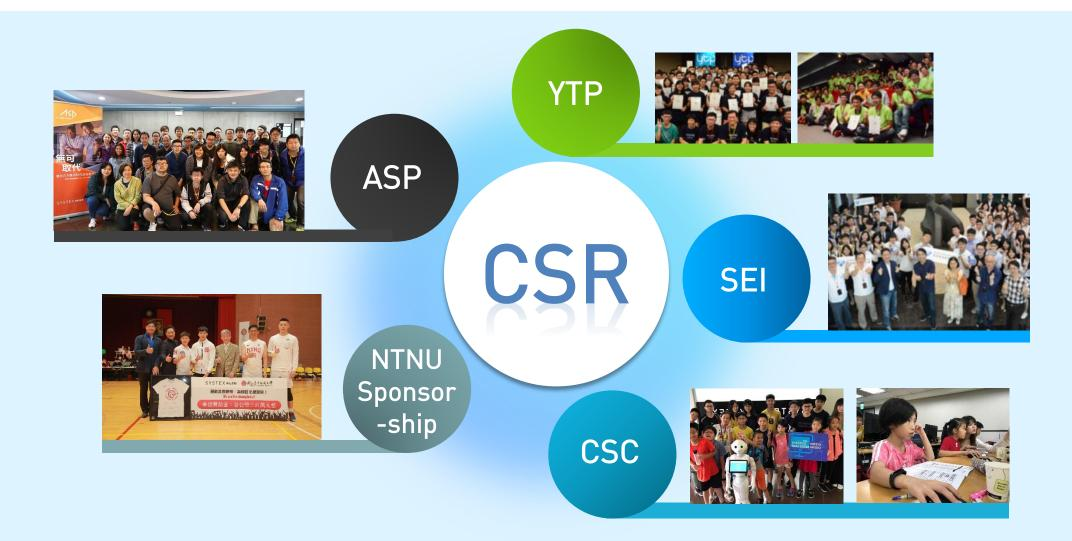
Donated NTD 2 million to NTNU MASTER Men's Basketball team, to support their daily training program.



# Young Talents are the Key to Future



# **Cultivating Software Talents for Taiwan**



# SYSTEX Data Software Orchestration Thank You