SYSTEX Profile

CFO & COMPANY SPOKESMAN LARRY CHUNG 2021.03.24

Disclaimer

The information contained in this presentation, including all forward-looking information, is subject to change without notice, whether as a result of new information, future events or otherwise, and Systex Corporation (the "Company") undertakes no obligation to update or revise the information contained in this presentation. No representation or warranty, either expressed or implied, is provided in relation to the accuracy, completeness or reliability of the information contained herein, nor is the information intended to be a complete statement of the Company, markets or developments referred to in this presentation.



A leading Taiwan-based IT Services Provider

- Employees: 4,000 (as of Jan., 2021)
- Top 100 Service Industry in Taiwan
- More than 50 office locations in Taiwan, China and Hong Kong
- Over 30,000 Enterprise and Public Sector Clients
- Business Focus
 Smart Manufacturing, Smart Finance, Smart Healthcare, Smart City, Smart
 CyberSecurity
- 2020 Revenue: USD \$803 Million

Milestone

SYSWARE founded in 1997

Kimo.com spun off from SYSWARE, and later acquired by Yahoo! In 2000

2003 SYSTEX IPO

2005

Merged <u>UCOM</u>, largest IT training center in Taiwan Merged with the leading securities and bonds company in the domestic software market – **Yu-Lung Co., Ltd.**

2016

Invested in <u>Gemini Data</u> with the founder of Splunk for US and global business expansion

2018

Merged <u>Top Information</u> to expand web banking business
Invested in <u>Retail System Co.</u> to reinforce retail market and product strategy
Invested <u>Dawning Technology</u> to expand product portfolio and integrate Marketing Channels
2019

Invested in <u>AlWin</u> to acquire Al-AOI technology and business opportunity Merged <u>Zechster</u> Cloud Team for extending Al hybrid cloud service market Won Microsoft's 2019 Taiwan Partner of the Year Award

1997-2006

2007-2012

2013-2019

2020

2007 Taiwan's two leading IT Services Corporations "SYSWARE" and "SYSTEX" was consolidated

Acquired <u>Taiwan Electronic Data Processing Corporation</u> to formally enter the medical information service market

2010

Invested in <u>FORMS SYNTRON</u> for Banking business in China Acquired the Taiwan SI companies <u>Taifon</u> and <u>Concord</u> to create an integrated IT services ecosystem.

2011

Founded <u>SoftMobile</u>, developing mobile APPs Invested in <u>SYSPOWER</u>

2012

Merged **NEXSYS** to strengthen leading position in Taiwan payment market

Founded AI HPC brand **GARAOTUS** focusing on overseas cloud market

Invested <u>Baoruh</u> to enter the internet of vehicles based on 5G communications market
Invested <u>E-Service Information Co.</u> to develop data driven applications

Invested <u>TIST Co.</u>, adding value to social welfare system

Recognized Software Solution Provider

- Secured the No.1 spot in Taiwan's software industry for over 10 consecutive years by Common Wealth Magazine
- Crowned with 4th Taiwan Mittelstand Award by Industrial Development Bureau, Ministry of Economic Affairs, Taiwan
- A Certified Information Security Service Provider by Industrial Development Bureau in 2020
- Awarded APAC TOP 10 HPC Company in 2020 by APAC CIO Outlook

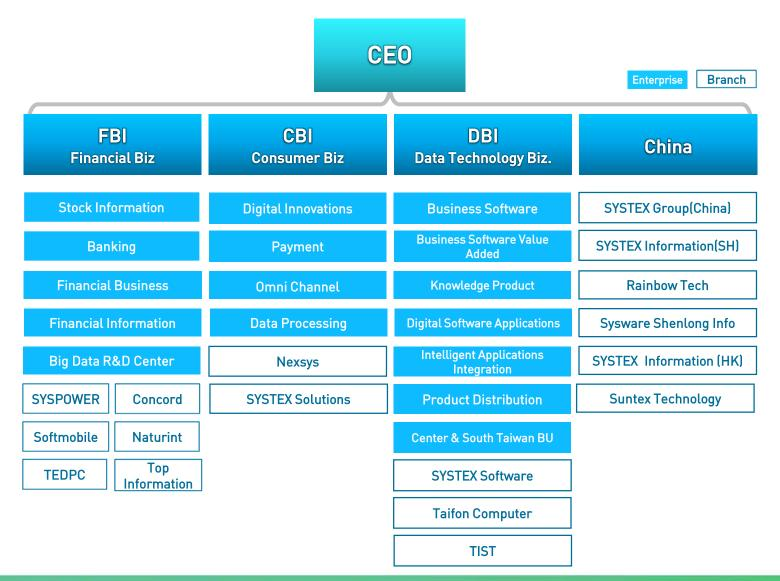
Certification

- √ ISO 9001 Quality Management
- ✓ ISO 27001 Information Security Management
- ✓ ISO 23001 Business Continuity Management
- ✓ BS 10012 Personal Information Management





Cross Border / Industry Operating Organizations



Professional Service Provider

Financial Business

Staff: 700

Ecosystem Partner: 300 Technical Headcounts Ratio: 80%

Product Combinations and Value Added Service:

- ✓ Smart Finance : AI, Big Data, & Cloud Technology for FinTech , RegTech & InsurTech
- Intelligent Virtual Assistants
- Online Account-Opening
- Asset Management System
- Financial Big Data Risk Management
- Digital Insurance Service
- ✓ MarTech : AR/XR \ User Behavior Analytics

Consumer Business

Staff: 900

Ecosystem Partner: 300 Technical Headcounts Ratio: 80%

Product Combinations and Value Added Service:

- ✓ Robotic Applications
- ✓ Intelligent Call Center
- ✓ 020 Service
- ✓ Data Processing & Precision Marketing
- ✓ LBS + M20 Marketing
- ✓ C2B e-commerce Platform
- ✓ Website & APP Development & Maintenance

Digital Technology

Staff: 730

Ecosystem Partner: 200 Technical Headcounts Ratio: 60%

Product Combinations and Value Added Service:

- ✓ Intelligent Manufacturing Solutions
- ✓ Digital Transformation Consulting Services
- ✓ Data Integration & Analytics
- ✓ Business Software
- ✓ Cloud Solutions
- ✓ Cybersecurity Solutions
- ✓ IT Training Center & Publication

China

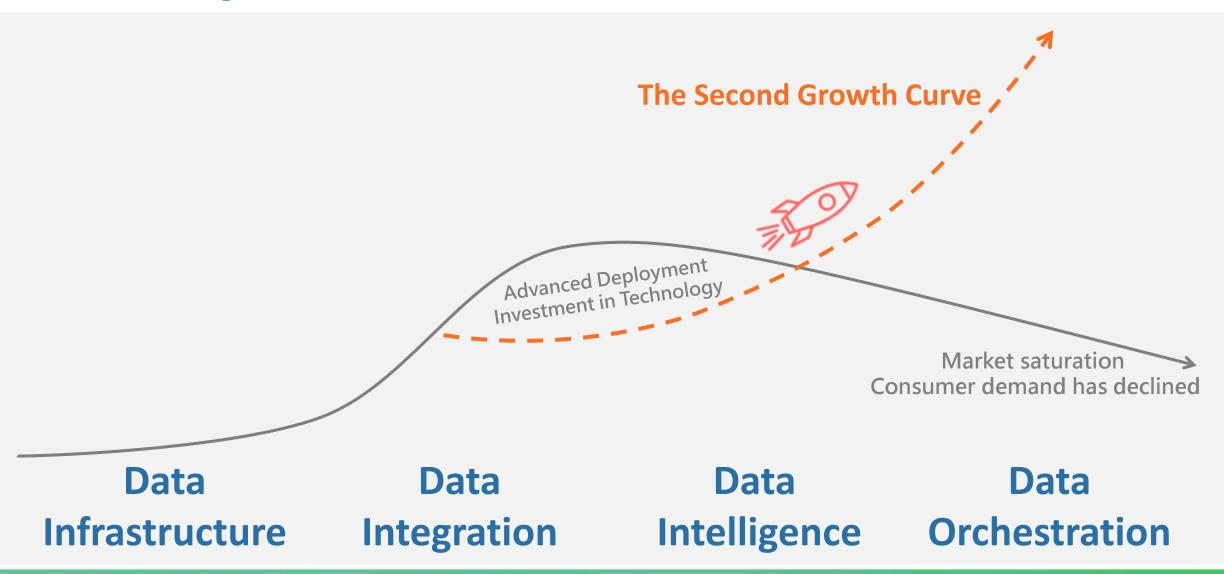
Staff: 400

Ecosystem Partner: 1, 650 Technical Headcounts Ratio: 60%

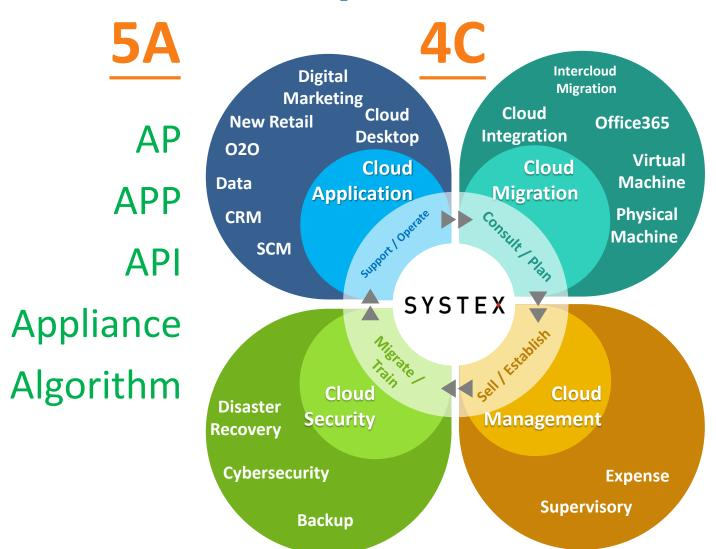
Product Combinations and Value Added Service:

- ✓ Business Software
- ✓ System Integration and Value Added Service
- ✓ Mobility Solutions
- ✓ Smart Hotel Solutions
- √ Financial Value Added Service
- ✓ Cloud Solutions

Exponential Business Growth Curve



Core Competence: 5A@4C.3D



3D

Data Integration

Data Intelligence

Data Orchestration

Data Orchestration

Data MonetizationData InsightData GovernanceData IntegrationData IntelligenceData OrchestrationSoftwareData Algorithm

Multi Hybrid Cloud



Virtualization





Micro services

5 Key Application Aspects

Smart Manufacturing

Key processing/ heterogeneous data Integration

- ✓ 3D War Room
- Global Distributor Inquiry System
- Production Information and Raw Material Management System
- ✓ AI-Driven IT/OT/IoT Security
- ✓ AI-AOI
- ✓ AR Smart Maintenance
- ✓ Quality-Control & Data Analytics Platform
- Product QualityPrediction andOptimization

Smart City

Smart Service,
Better Life

- ✓ Shop Push Marketing
- ✓ Smart School
- ✓ Virtual and Real Citizen Card Applications
- ✓ Infectious Disease Reporting System
- ✔ Digital Archive
- ✓ Omni-Payments
- Self-Service Ordering/ Vender Machine
- ✓ Al Robot/ Facial Recognition
- ✓ Visitor Flow Analysis

Smart Finance

Integration of Fintech Innovation

- ✓ CRM System
- Robo-advisor
- ✓ Service Robots
- ✓ TA Robot
- ✓ AI-based Customer Service
- ✓ Mobile Payment
- ✓ Digital Insurance
- Anti-Money Laundering
- ✓ AI-Based Fraud Detection
- ✓ Interactive Marketing

Smart Security

Continuous, Effectiveness, Cyber Security Eco-system Integration


- ✓ Continuous Adaptive Risk/Trust Assessment
- ✓ Cyber Center Operation
- ✓ Blue Team Exercise
- ✓ Human Error Insight System / Social Engineering Solution
- ✓ Cyber Security Solutions
 Distribution
- ✓ Cyber Security
 Assessment Check
- ✓ GCB Deployment and Management

Smart Healthcare

Comprehensive Medical Care
Solutions

- ✓ NLP Chatbots for Healthcare
- ✓ Al-powered Cloud
 Service for Healthcare
- Sarcopenia Assessment Tools
- ✓ OSCE Online Examination System
- ✓ Ward Round APP
- Health Insurance e-Examination Platform
- ✓ HIS/PACS

Global Ecosystem Partners



Infoblox 💸

RAPID

(C) Lock

Microsoft

FireEye CROWDSTRIKE

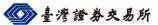
splunk>

MobileIron

vmware

Industry Clients





















Financial









新光金控 Shin Kong Financial Holdings







Manufacturing








































































COSMED 康是美 :::::

Government

































Medical

















Education















Utilities











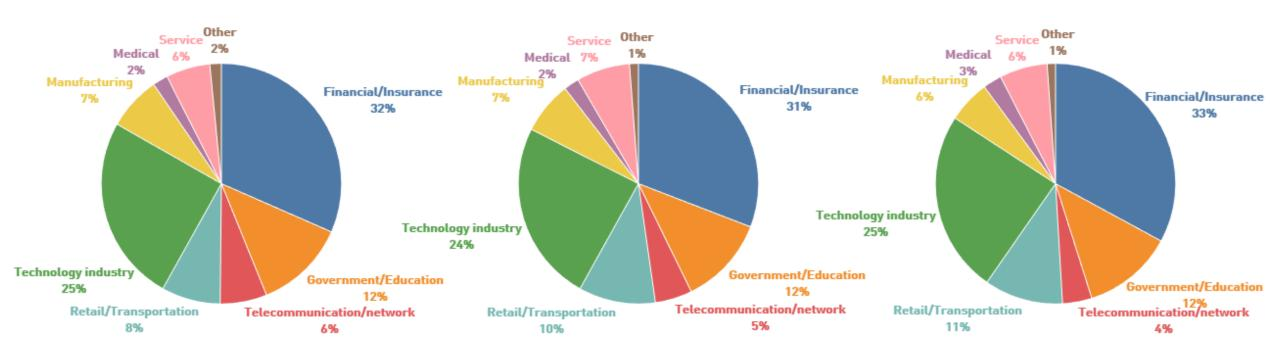




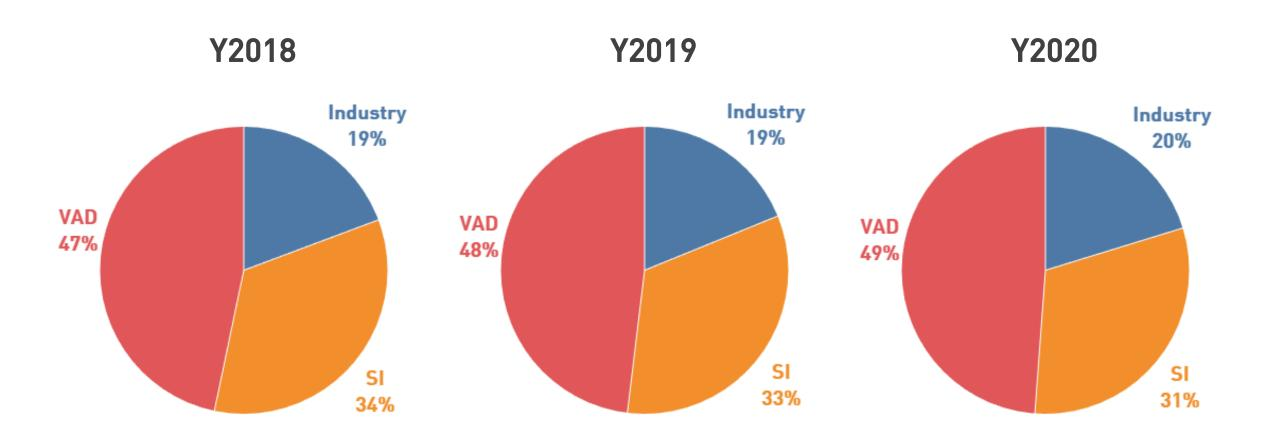


Revenue breakdown by industrial classification

Y2018 Y2019 Y2020



Revenue breakdown by business type

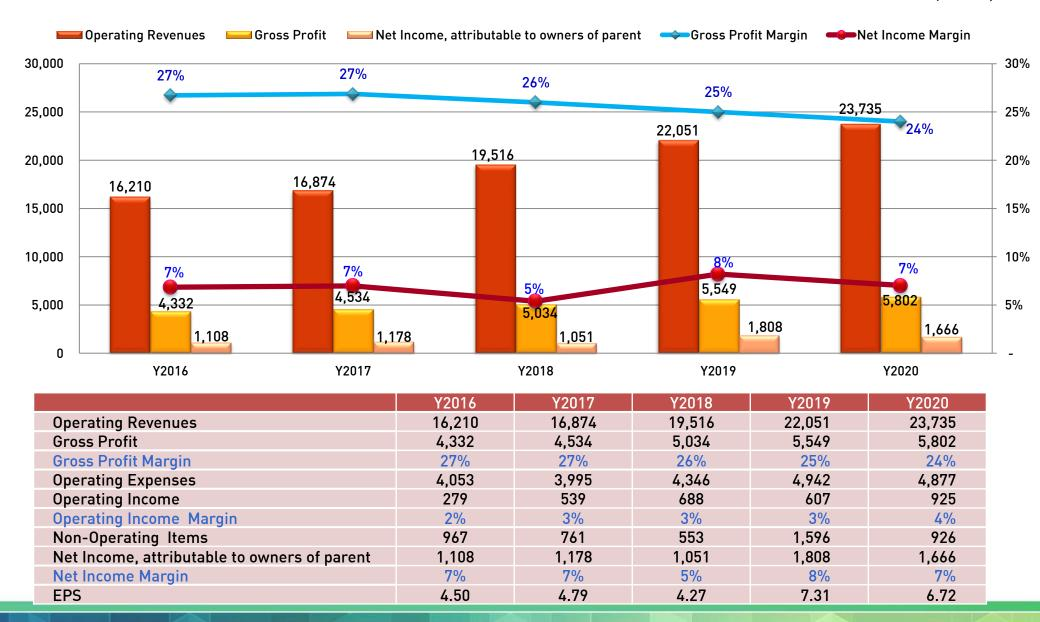


BALANCE SHEETS

ITEM	2020/12/31	%	2019/12/31	%
Cash and cash equivalents	3,590	16%	2,775	13%
Current financial assets at fair value through profit or loss	3,243	15 %	3,342	16%
Trade and other current receivables	3,795	17 %	3,774	17 %
Inventories	3,166	14%	3,064	14%
Other current assets	1,832	8%	1,628	8%
Total current assets	15,626	71 %	14,583	68%
Financial assets at fair value through profit or loss - non-current	1,575	7 %	1,499	7 %
Financial assets at fair value through other comprehensive income - non-current	683	3%	1,487	7 %
Financial assets measured at amortized cost- non-current	500	2%	500	2%
Investments accounted for using equity method	656	3%	826	4%
Property, plant and equipment	2,099	10%	1,930	9 %
Right-of-use assets	260	1%	320	1%
Intangible assets	131	1%	86	_
Total other non-current assets	499	2%	356	2%
Total non-current assets	6,403	29%	7,004	32%
Total assets	22,029	100%	21,587	100%
Short-term loans	797	4%	527	3%
Notes and accounts payable	3,639	16%	3,829	17 %
Other current liabilities	3,407	16%	3,117	15%
Total current liabilities	7,843	36%	7,473	35%
Long-term loans	100	-	0	_
Other non-current liabilities	437	2%	631	3%
Total non-current liabilities	537	2%	631	3%
Total liabilities	8,380	38%	8,104	38%
Total share capital	2,694	12%	2,694	12%
Capital surplus	6,494	29 %	6,407	30%
Retained earnings	6,018	27 %	5,799	27 %
Other equity	(769)	-3%	(579)	-3%
Treasury shares	(928)	-4%	(928)	-4%
Total equity attributable to owners of Corporation	13,509	61%	13,393	62%
Non-controlling interests	140	1%	89	_
Total liabilities and equity	22,029	100%	21,587	100%
Book Value Per Share	54.48		54.01	

Historical INCOME STATEMENT

UNIT: NT\$ million,%



INCOME STATEMENT

UNIT: NT\$ million,%

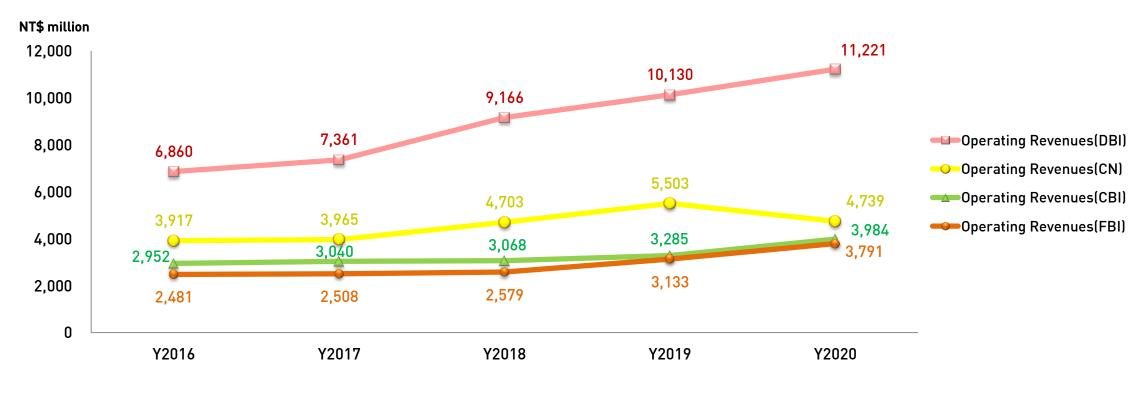
ITEM	4Q20	3Q20	DIFF	4Q19	DIFF	Y2020	Y2019	DIFF
Operating Revenues	6,542	5,569	973	6,013	529	23,735	22,051	1,684
Operating Costs	4,895	4,220	675	4,476	419	17,933	16,502	1,432
Gross Profit	1,647	1,349	298	1,537	110	5,802	5,549	252
Gross Profit Margin	25%	24%	1%	26%	-1%	24%	25%	-1%
Operating Expenses	1,441	1,177	264	1,590	(149)	4,877	4,942	(65)
Operating Income	206	173	33	(54)	259	925	607	318
Operating Income Margin	3%	3%	-	-1%	4%	4%	3%	1%
Non-Operating Items (Notes 1)	170	365	(195)	1,094	(924)	926	1,596	(670)
Income Before Income Tax	376	538	(162)	1,040	(664)	1,851	2,203	(353)
Income Tax Expense	29	35	(6)	238	(209)	175	392	(216)
Net Income	347	503	(156)	803	(455)	1,676	1,811	(136)
Net Income, attributable to non-controlling interests	7	(1)	8	1	7	10	3	7
Net Income, attributable to owners of parent	340	504	(164)	802	(462)	1,666	1,808	(142)
EPS	1.38	2.03	(0.65)	3.24	(1.86)	6.72	7.31	(0.59)

Notes1 : Non-Operating Items

4Q20	3Q20	DIFF	4Q19	DIFF	Y2020	Y2019	DIFF
(2)	(3)	1	0	(2)	(4)	10	(14)
65	11	54	30	35	98	68	30
13	154	(141)	1,554	(1,541)	262	1,720	(1,459)
105	155	(50)	(109)	214	480	81	399
1	13	(12)	(0)	1	49	69	(20)
27	26	1	4	23	49	3	47
(47)	0	(47)	(371)	324	(47)	(371)	324
8	9	(1)	(14)	22	39	16	23
170	365	(195)	1,094	(924)	926	1,596	(670)
	(2) 65 13 105 1 27 (47) 8	(2) (3) 65 11 13 154 105 155 1 13 27 26 (47) 0 8 9	(2) (3) 1 65 11 54 13 154 (141) 105 155 (50) 1 13 (12) 27 26 1 (47) 0 (47) 8 9 (1)	(2) (3) 1 0 65 11 54 30 13 154 (141) 1,554 105 155 (50) (109) 1 13 (12) (0) 27 26 1 4 (47) 0 (47) (371) 8 9 (1) (14)	(2) (3) 1 0 (2) 65 11 54 30 35 13 154 (141) 1,554 (1,541) 105 155 (50) (109) 214 1 13 (12) (0) 1 27 26 1 4 23 (47) 0 (47) (371) 324 8 9 (1) (14) 22	(2) (3) 1 0 (2) (4) 65 11 54 30 35 98 13 154 (141) 1,554 (1,541) 262 105 155 (50) (109) 214 480 1 13 (12) (0) 1 49 27 26 1 4 23 49 (47) 0 (47) (371) 324 (47) 8 9 (1) (14) 22 39	(2) (3) 1 0 (2) (4) 10 65 11 54 30 35 98 68 13 154 (141) 1,554 (1,541) 262 1,720 105 155 (50) (109) 214 480 81 1 13 (12) (0) 1 49 69 27 26 1 4 23 49 3 (47) 0 (47) (371) 324 (47) (371) 8 9 (1) (14) 22 39 16

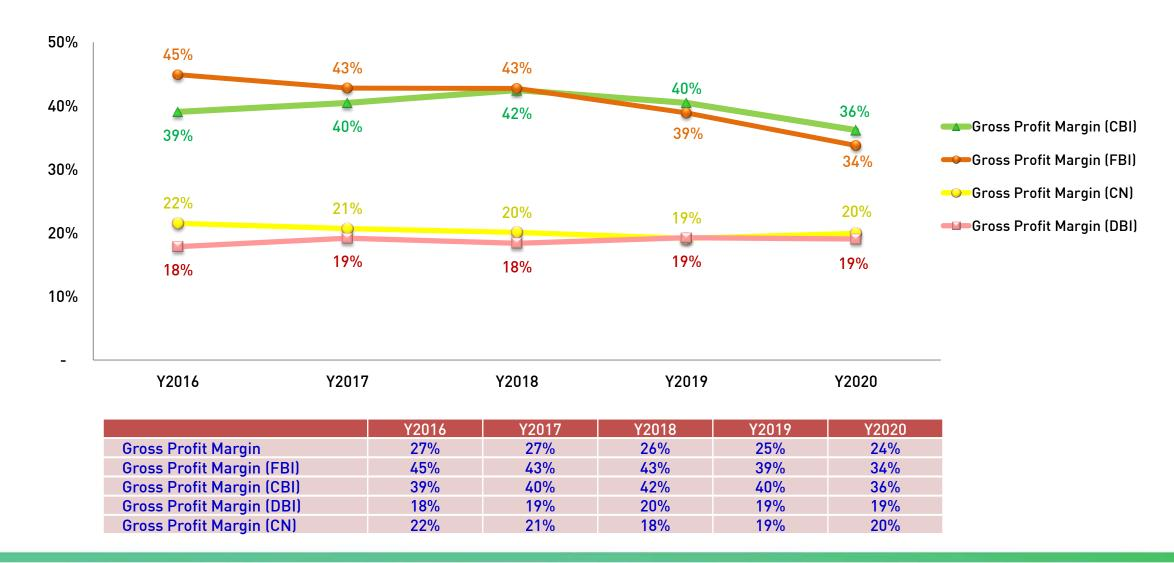
Operating Revenues by BI

UNIT: NT\$ million,%

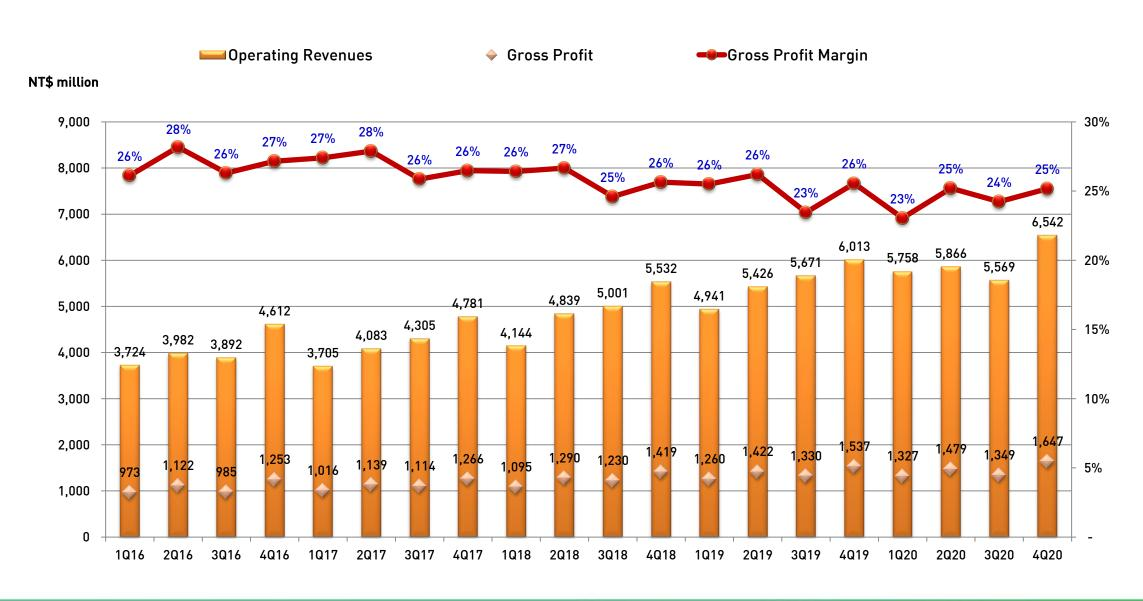


	Y20	16	Y2017		Y2018		Y2019		Y2020	
	Amount	%	Amount	%	Amount	%	Amount	%	Amount	%
Operating Revenues	16,210	100%	16,874	100%	19,516	100%	22,051	100%	23,735	100%
Operating Revenues(FBI)	2,481	15%	2,508	15%	2,579	13%	3,133	14%	3,791	16%
Operating Revenues(CBI)	2,952	18%	3,040	18%	3,068	16%	3,285	15%	3,984	17 %
Operating Revenues(DBI)	6,860	42%	7,361	44%	9,166	47 %	10,130	46%	11,221	47 %
Operating Revenues(CN)	3,917	24%	3,965	24%	4,703	24%	5,503	25%	4,739	20%

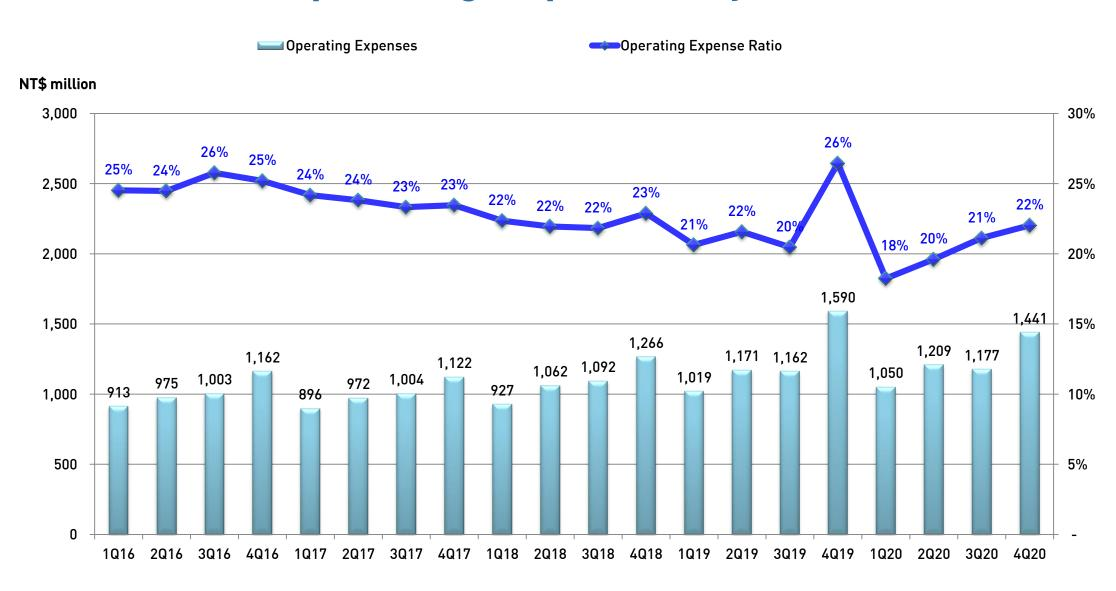
Gross Profit Margin by BI



Consolidated Operating Revenues & Gross Profit Margin



Operating Expenses By Quarter



Corporate Sustainability



Awarded "the merit unit of Green Procurement and Green Consumption Promotion" in 2020 by Environmental Protection Administration, Executive Yuan, R.O.C(Taiwan)



Awarded "the merit organization of Green Procurement" in 2020 by Department of Environmental Protection, Taipei City Government




The CSR Project, Young
Turing Program, won the
Silver Prize in the 4th PwC
CSR Impact Award



Al+ Generator Program is listed and accepted as an International Startup Incubator by Small and Medium Enterprise Administration, Minister of Economic Affairs



Encourage employees to exercise and has been recognized as "isports Enterprise" which was acknowledged by Sports orts dministration, MOE



Crowned the "Happiness Enterprise" in IT industry category by 1111 Job Bank

Making Good Change for Our World

2014

Started SYSTEX Elite Internship which aims to nurture university/graduate students by offering summer internships program

2015

Kicked off "Data for Social Good" project, using data to solve social issues

2017

Al+ Generator Program, supporting startups to speed up market fit and go global





Coding Seeds Camp, focusing on engineering enlightenment education for school kids

2019

Action Intelligence for Social Good Award, encouraging organizations to utilize technology to make the world better





2014-2016

2016

Held Young Turing Program to encourage high school students devote themselves to programming and try to fix society problems







2017-2020

2020

Donated NTD 3 million to help NTNU / national athletes enhance their performance to the next level through software and data analysis





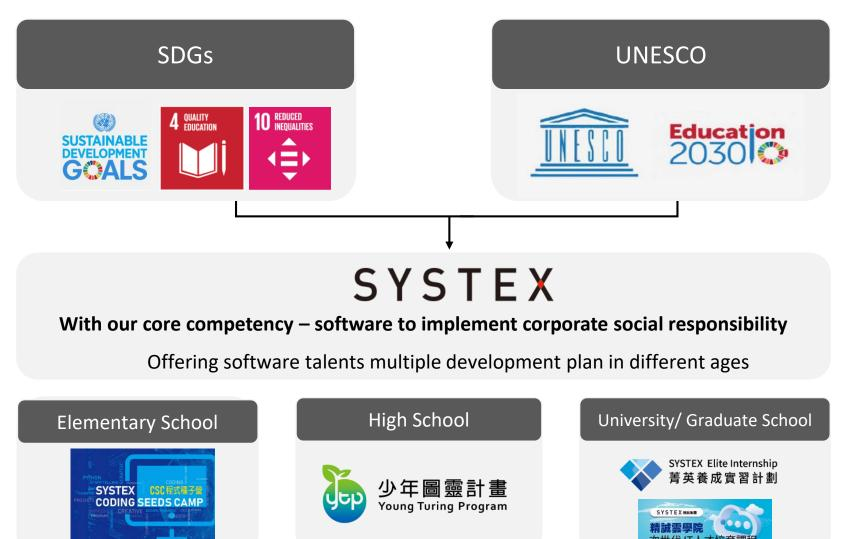
Gemini Data launched "Gemini Explore" to assist global epidemic investigation organizations to track and analyze the correlation of the confirmed cases

2021

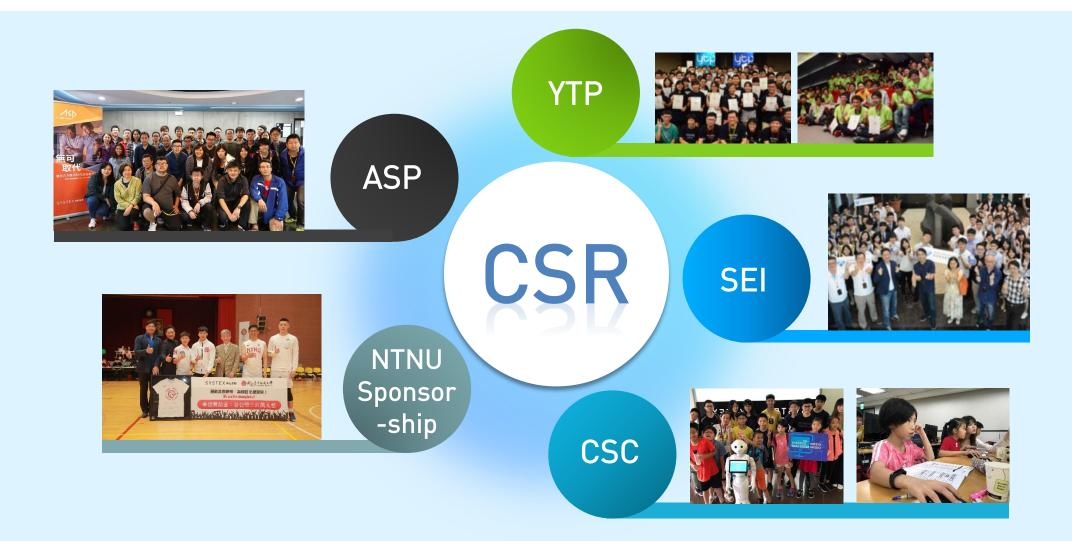
Sponsored two rural elementary and high school students to elevate their reading ability through online self-learning platform



Young Talents are the Key to Future



Cultivating Software Talents for Taiwan



SYSTEX Data Software Orchestration Thank You